### HP Pro Mini 400 G9 Desktop PC



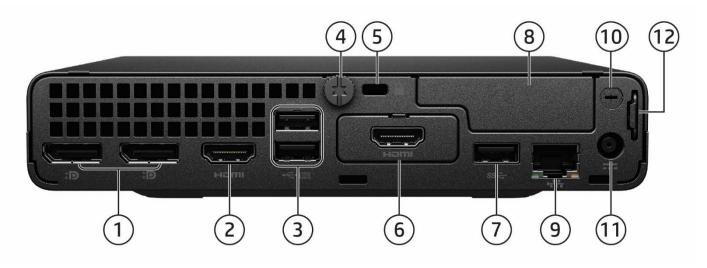
- 1. Type-C® SuperSpeed USB 20Gbps signaling rate port (charge support up to 5V/3A)
- 2. Type-A SuperSpeed USB 10Gbps signaling rate port
- 3. Type-A SuperSpeed USB 10Gbps signaling rate port (charge support up to 5V/1.5A)
- 4. Combo Audio Jack with CTIA and OMTP and headset support
- 5. Dual-state power button
- 6. Hard drive activity light

### **Not shown**

(2) M.2 (1 as M.2 2230 socket for WLAN/Bluetooth® and 1 as M.2 2280 socket for storage)

(1) 2.5" internal storage drive bay

### HP Pro Mini 400 G9 Desktop PC



- 1. 2x Dual Mode DisplayPort™ 1.4a(DP++)
- 2. HDMI 2.1
- 2x Type-A SuperSpeed USB 5Gbps signaling rate port (Supporting wake from S4/S5 with keyboard/mouse connected and enabled in BIOS)
- 4. Cover release thumbscrew
- 5. Standard cable lock slot (10 mm)
- 6. Flex Port 1, choice of:
  - DisplayPort™1.4a with HBR3
  - HDMI 2.1a

- VGA
- Serial<sup>1</sup>
- Type-C<sup>®</sup> SuperSpeed USB 10Gbps signaling rate port w/ DisplayPort™ Alt mode and power intake via Type-C<sup>®</sup> Power Delivery up to 100W

#### **Not shown**

#### **Slots**

- (1) Internal M.2 2230 connector for WLAN
- (1) Internal M.2 SSD storage 2280 connector

- 7. Type-A SuperSpeed USB 10Gbps signaling rate port
- 8. Flex Port 2<sup>2</sup>, choice of:
  - 2x Type-A Hi-Speed USB 480Mbps signaling rate port
  - Serial
  - 2<sup>nd</sup> External Antenna
- 9. RJ45 network connector
- 10. External WLAN antenna opening<sup>2</sup>
- 11. Power connector
- 12. Retractable Padlock loop

### Mounting


Support for

- Dual VESA Sleeve V4 Standalone
- -Quick Release Bracket
- B200/B300/B500/B550/B560/B600 Mounting bracket
- Integrated Work Center Stand
- HP Single Monitor Arm

- 1. Sold separately or as an optional feature.
- 2. Must be configured at time of purchase.



### HP Pro SFF 400 G9 Desktop PC

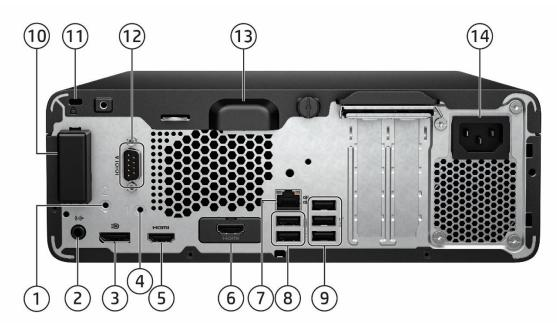


- 1. Slim optical drive (optional)
- 2. (1) Type-C<sup>®</sup> SuperSpeed USB 10Gbps signaling rate port
- 3. (1) Type-A SuperSpeed USB 10Gbps signaling rate port
- 4. (2) Type-A SuperSpeed USB 10Gbps signaling rate port
- 5. SD card 4.0 reader (optional)
- 6. Combo Audio Jack with CTIA and OMTP and headset support
- 7. Dual-state power button
- 8. Hard drive activity light

### **Not shown**

- (1) PCI Express x16
- (1) PCI Express x1
- (2) M.2 (1 as M.2 2230 socket for WLAN/Bluetooth®1 and 1 as M.2 2280 socket for storage)
- 1. Must be configured at time of purchase.

### HP Pro SFF 400 G9 Desktop PC



- 1. External antenna (optional)
- 2. Audio line-in/line-out connector
- 3. Dual-Mode DisplayPort™ 1.4a (DP++)
- 4. External antenna (option 1)
- 5. HDMI 1.4b
- 6. Flex Port, choice of:
  - DisplayPort™1.4a
- VGA
- HDMI 2.1
- Serial
- Dual Type-A SuperSpeed USB 5Gbps signaling rate
- Type-C® SuperSpeed USB 10Gbps signaling rate with DisplayPort™ Alt mode

- 7. RJ45 network connector
- 8. (2) Type-A Hi-Speed USB 480Mbps signaling rate port (Supporting wake from S4/S5 with keyboard/mouse connected and enabled in BIOS)
- 9. (3) Type-A SuperSpeed USB 5Gbps signaling rate port
- 10. Internal WLAN antenna cover (optional)
- 11. Standard cable lock slot
- 12. Serial Port (Optional)
- 13. Integrated accessory cable lock
- 14. Power cord connector

### **Not shown**

### **Port**

Optional PS/2 (2 ports) & serial port card<sup>1</sup> (connected with mainboard via flyer cable)

Optional parallel port1


Optional 4 Serial Port PCIe Card<sup>1</sup> (1 to 4 serial port dongle)

1. Each of the legacy options will occupy one rear slot.

### Bay

- (1) 9.5mm internal optical drive bay
- (1) 3.5" internal storage drive bay

### HP Pro Tower 400/480 G9 PCI Desktop PC

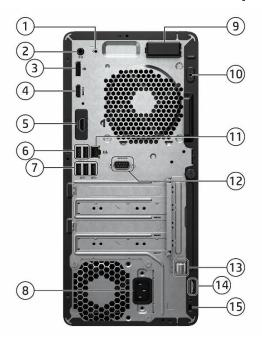


- 1. Slim optical drive (optional)
- 2. Hard drive activity light
- 3. Dual-state power button
- 4. Combo Audio Jack with CTIA and OMTP headset support
- 5. Front FlexIO Dual USB module (Option)
- 6. (2) Type-A SuperSpeed USB 10Gbps signaling rate port
- 7. (1) Type-A SuperSpeed USB 10Gbps signaling rate port
- 8. (1) Type-C<sup>®</sup> SuperSpeed USB 10Gbps signaling rate port

### **Not shown**

- PCI Express x16
- (1) PCI Express x1
- (1) PCI x1
- (2) M.2 (1 as M.2 2230 socket for WLAN/Bluetooth®/storage¹ and 1 as M.2 2280 socket for storage)
- 1. Optional
- 2. SD card and front flex port can only select one at the same time

### HP Pro Tower 400/480 G9 PCI Desktop PC



- 1. External WLAN antenna (select products only)
- 2. Audio line-in/line-out connector
- 3. Dual-Mode DisplayPort™ 1.4a (DP++)
- 4. HDMI 1.4b
- 5. Flex Port, choice of:
  - DisplayPort™1.4a
     VGA
  - HDMI 2.1
- Serial
- Dual Type-A SuperSpeed USB 5Gbps signaling rate
- Type-C<sup>®</sup> SuperSpeed USB 10Gbps signaling rate with DisplayPort™ Alt mode)
- 6. (2) Type-A Hi-Speed USB 480Mbps signaling rate (Supporting wake from S4/S5 with keyboard/mouse connected and enabled in BIOS)

### **Not shown**

#### **Port**

Optional PS/2 (2 ports) & serial port card (connected with mainboard via flyer cable)  $^{\rm 1}$ 

Optional parallel port1

Optional 4 Serial Port PCIe Card<sup>1</sup> (1 to 4 serial port dongle)

1. Each of the legacy options will occupy one rear slot

- 7. (3) Type-A SuperSpeed USB 5Gbps signaling rate port
- 8. Power cord connector
- 9. Internal WLAN antenna cover (optional)
- 10. Internal WLAN antenna cover (optional)
- 11. RJ45 network connector
- 12. Serial port (optional)
- 13. Integrated keyboard/mouse wire hoop
- 14. Pad lock
- 15. Standard cable lock slot

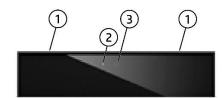
#### Bay

- (1) 9.5mm internal optical drive bay
- (2) 3.5" internal storage drive bay

## HP ProOne 440 23.8 inch G9 All-in-One Desktop PC (Touch/Non-Touch)



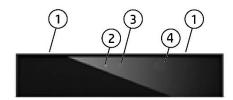
- 1. Pull-up webcam (optional)
- 2. Combo Audio Jack with CTIA and OMTP headset support
- 3. Speakers (optional)
- 4. SD media card reader (optional)
- 5. On-screen display (OSD) buttons
  - 5MP webcam with Temporal Noise Reduction (optional)



- 1. Dual microphones
- 2. Webcam light
- 3. 5MP webcam

- 6. Power button
- 7. Power activity light
- 8. Type-C<sup>®</sup> SuperSpeed USB 10Gbps signaling rate port (charge support up to 5V/3A)
- 9. Type-A SuperSpeed USB 10Gbps signaling rate port (charge support up to 5V/1.5A)

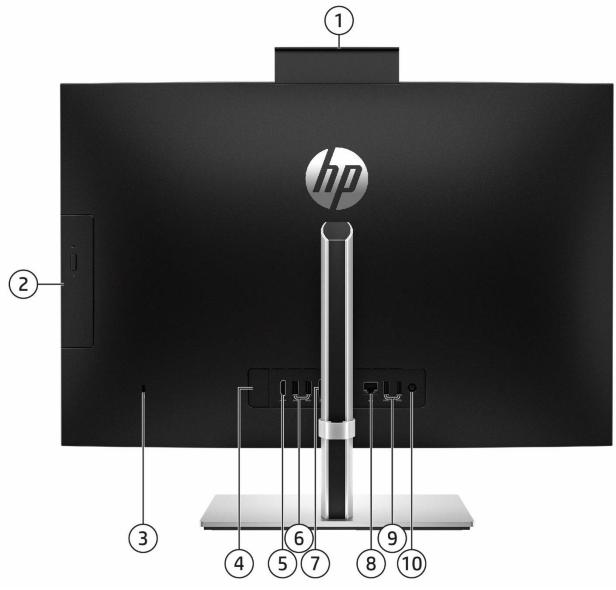
5MP webcam with Temporal Noise Reduction + IR Sensor + Color Light Sensor (optional)



- 1. Dual microphones
- 2. Webcam light
- 3. IR/5MP/CLS webcam
- 4. IR light



### HP ProOne 440 23.8 inch G9 All-in-One Desktop PC (Touch & Non-Touch)



- 1. Pull-up webcam (optional)
- 2. Optical disc drive (optional)

DisplayPort™ 1.4a

- 3. Standard cable lock slot
- 4. Flex Port, choice of:
- Serial Port
- HDMI 2.1a
- Type-C
- 5. HDMI-in 1.4b
- 1. Availability may vary by country

- 6. (2) Type-A SuperSpeed USB 5Gbps signaling rate port (Supporting wake in from S4/S5 with keyboard/mouse connected and enabled BIOS)
- 7. Dual-Mode DisplayPort™ 1.4 (DP++)
- 8. RJ45 network connector
- 9. (2) Type-A SuperSpeed USB 10Gbps signaling rate port
- 10 Power connector

Overview

### **AT A GLANCE**

- Choice of four form factors: Tower, Small Form Factor, Mini Desktop and All-in-One.
- Latest commercial class Intel® Q670 chipsets supporting Intel® Core™ 12th, 13th and latest 14th Generation processors, featuring both integrated Intel® UHD Graphics and optional discrete graphics.
- Choice of Windows 11 Professional, Windows 11 Home, and FreeDOS.
- Hardware feature highlights:

#### All Form Factors:

- Up to 64 GB DDR5 Memory, Max Speed up to 4800 MT/s (and up to 5600 MT/s on TWR and SFF) with selected Intel® Core™ 14th Gen i5 & i7 Processors.
- Integrated 10/100/1000 Ethernet Controller, with optional Wi-Fi 6E, Wi-Fi 6 (802.11ax) and Wi-Fi 5 (802.11ac) and Bluetooth<sup>®</sup>.
- TUV Ultra Low Noice Certification on selected configuration.

#### o TWR/SFF:

- Multiply video outputs via 2 standard video ports, optional Flex IO and discrete graphics.
- Rear Flex IO choices of Serial, VGA, DisplayPort, HDMI & USB Type-C<sup>®</sup> with DisplayPort™ Output.
- Total 9 USB ports including 8 USB-A and 1 USB Type-C<sup>®</sup>

#### o Mini

- Configurable FlexPort which provides the following choices: HDMI 2.1, Serial, VGA, DisplayPort™ 1.4a, or USB Type-C® with DisplayPort™ 1.4 with Power Delivery and Dual USB Type-A.
- 2<sup>nd</sup> FlexPort available for configuration with the following ports: Serial, Dual USB Type-A, and 2<sup>nd</sup> external antenna.
- Single cable scenario support when configured with FlexPort USB Type-C® with DisplayPort™ 1.4 with Power Delivery via selected HP monitors.
- Total 10 USB ports including 9 USB-A and 1 USB Type-C ® when configured with both FelxPorts in USB offering.

### o Ai0:

- Audio with HP Noise Cancellation Software, HP Dynamic Audio, and HP Sound Calibration.
- Enhanced video conferencing experience with HP Auto Frame, HP Keystone Correction, Auto Camera Select, and Backlight/Lowlight Adjustments.
- Multicamera software support of an additional webcam (optional) (sold separately).
- HP Eye Ease TÜV Certified Integrated Low Blue Light panels.
- Optional 23.8" FHD touchscreen with micro-edge bezel.
- Optional 5MP pull-up camera with options for Temporal Noise Reduction, IR sensor, and Color Light
- HDMI-in enabled Monitor Mode which disassociates panel from CPU for use as strictly display only.
- Rear Flex IO choices of Serial, DisplayPort, HDMI & USB Type-C<sup>®</sup> with DisplayPort™ Output.

#### Sustainability:

- ENERGY STAR® certified. EPEAT® Climate+ registered where applicable.
- High efficiency energy saving power supply and external power supply adapters.
- Recycled metals, low halogen & ocean bound plastics used in materials.
- 100% sustainably sourced and recyclable package.



### Overview

- TCO edge for AiO & TCO 9.0 for TWR/SFF/Mini.Software, Security & Manageability
  - Optional vPro Enterprise and Essentials
  - HP Wolf Security for Business includes HP Sure Click and HP Sure Sense
  - o HP Tamper lock
  - HP Connect
  - HP BIOSphere
- Protected by HP Services, including limited warranty up to 1-1-1 (terms and conditions vary by country; certain restrictions and exclusions apply); Care Packs available with up to 5 years Next Business Day Onsite Hardware Support.
- Power consumption of Desktop Mini PC varies per configuration, for the best user experience, please connect PC power cord while using USB-C® cable via Super Speed USB Type-C® port in the rear side of the platform.
- Reduce clutter on Mini Desktop with single cable connection for power and video through USB Type-C<sup>®</sup> enabled displays with the optional USB- Type-C<sup>®</sup> port w/ DisplayPort Alt Mode and power intake via USB Type-C<sup>®</sup> Power Delivery up to 100W; reduce desktop footprint with the DM mounted behind a USB-C<sup>™</sup> enabled display.

1. MIL-STD H testing is not intended to demonstrate fitness for U.S. Department of Defense contract requirements or for military use. Test results are not a guarantee of future performance under these test conditions. Accidental damage requires an optional HP Accidental Damage Protection Care Pack.

NOTE: See important legal disclosures for all listed specs in their respective features sections.



Standard Features and Configurable Components (availability may vary by country)

### **PRODUCT NAME**

HP Pro Mini 400 G9 Desktop PC HP Pro SFF 400 G9 Desktop PC HP Pro Tower 400 G9 PCI Desktop PC HP Pro Tower 480 G9 PCI Desktop PC HP ProOne 440 23.8 inch G9 All-in-One Desktop PC

### OPERATING SYSTEM

**Preinstalled** Windows 11 Pro<sup>1</sup>

Windows 11 Pro Education<sup>1</sup>

Windows 11 Home - HP recommends Windows 11 Pro for business1

Windows 11 Home Single Language - HP recommends Windows 11 Pro for business<sup>1</sup> Windows 11 Pro (Windows 11 Enterprise or Windows 10 Enterprise available with a Volume

Licensing Agreement)1

**FreeDOS** 

### **CHIPSET**

	<u>Mini</u>	<u>SFF</u>	<u>TWR</u>	<u>AiO</u>
Intel® Q670	Х	Х	Х	Х



<sup>1.</sup> Not all features are available in all editions or versions of Windows. Systems may require upgraded and/or separately purchased hardware, drivers, software or BIOS update to take full advantage of Windows functionality. Windows is automatically updated and enabled. High speed internet and Microsoft account required. ISP fees apply and additional requirements may apply over time for updates. See <a href="http://www.windows.com">http://www.windows.com</a>.

Standard Features and Configurable Components (availability may vary by country)

### **PROCESSORS**

Intel® 12 <sup>th</sup> Generation Core™ Processors	<u>Mini</u>	<u>SFF</u>	<u>TWR</u>	<u>AiO</u>
Intel® Core™ i7-12700 Processor¹ 65W 2.1 GHz base frequency Up to 4.9 GHz max. turbo frequency with Intel® Turbo Boost Technology² 25 MB cache, 12 cores, 20 threads Intel® UHD Graphics 770 Supports DDR4 memory up to 3200 MT/s data rate Supports Intel® vPro® Technology and Intel® Stable Image Platform Program (SIPP)³		x	x	x
Intel® Core™ i7-12700T Processor¹ 35W 1.4 GHz base frequency Up to 4.7 GHz max. turbo frequency with Intel® Turbo Boost Technology 3.0² 25 MB cache, 12 cores, 20 threads Intel® UHD Graphics 770 Supports DDR4 memory up to 3200 MT/s data rate Supports Intel® vPro® Technology and Intel® Stable Image Platform Program (SIPP)³	х			x
Intel® Core™ i5-12600 Processor¹ 65W 3.3 GHz base frequency Up to 4.8 GHz max. turbo frequency with Intel® Turbo Boost Technology² 18 MB cache, 6 cores, 12 threads Intel® UHD Graphics 770 Supports DDR4 memory up to 3200 MT/s data rate Supports Intel® vPro® Technology and Intel® Stable Image Platform Program (SIPP)³		х	x	x
Intel® Core™ i5-12600T Processor¹ 35W 2.1 GHz base frequency Up to 4.6 GHz max. turbo frequency with Single P-core turbo Technology 18 MB cache, 6 cores, 12 threads Intel® UHD Graphics 770 Supports DDR4 memory up to 3200 MT/s data rate Supports Intel® vPro® Technology and Intel® Stable Image Platform Program (SIPP)³	х			x



	<u>Mini</u>	<u>SFF</u>	<u>TWR</u>	<u>AiO</u>
Intel® Core™ i5-12500 Processor¹ 65W 3.0 GHz base frequency Up to 4.6 GHz max. turbo frequency with Intel® Turbo Boost Technology² 18 MB cache, 6 cores, 12 threads Intel® UHD Graphics 770 Supports DDR4 memory up to 3200 MT/s data rate Supports Intel® vPro® Technology and Intel® Stable Image Platform Program (SIPP)³		X	X	X
Intel® Core™ i5-12500T Processor¹ 35W 2.0 GHz base frequency Up to 4.4 GHz max. turbo frequency with Single P-core Turbo Technology 18 MB cache, 6 cores, 12 threads Intel® UHD Graphics 770 Supports DDR4 memory up to 3200 MT/s data rate Supports Intel® vPro® Technology and Intel® Stable Image Platform Program (SIPP)³	х			x
Intel® Core™ i5-12400 Processor¹ 65W 2.5 GHz base frequency Up to 4.4 GHz max. turbo frequency with Intel® Turbo Boost Technology² 18 MB cache, 6 cores, 12 threads Intel® UHD Graphics 730 Supports DDR4 memory up to 3200 MT/s data rate		X	x	X
Intel® Core™ i5-12400T Processor¹ 35W 1.8 GHz base frequency Up to 4.2 GHz max. turbo frequency with Single P-core Turbo Technology 18 MB cache, 6 cores, 12 threads Intel® UHD Graphics 730 Supports DDR4 memory up to 3200 MT/s data rate	х			x



	<u>Mini</u>	<u>SFF</u>	<u>TWR</u>	<u>AiO</u>
Intel® Core™ i3-12300 Processor¹ 60W 3.5 GHz base frequency Up to 4.4 GHz max. turbo frequency with Single P-Core technology 12 MB cache, 4 cores, 8 threads Intel® UHD Graphics 730 Supports DDR4 memory up to 3200 MT/s data rate		x	x	X
Intel® Core™ i3-12300T Processor¹ 35W 2.3 GHz base frequency Up to 4.2 GHz max. turbo frequency with Single P-Core technology 12 MB cache, 4 cores, 8 threads Intel® UHD Graphics 730 Supports DDR4 memory up to 3200 MT/s data rate	x			х
Intel® Core™ i3-12100 Processor¹ 60W 3.3 GHz base frequency Up to 4.3 GHz max. turbo frequency with Intel® Turbo Boost Technology² 12 MB cache, 4 cores, 8 threads Intel® UHD Graphics 730 Supports DDR4 memory up to 3200 MT/s data rate		x	x	X
Intel® Core™ i3-12100T Processor¹ 35W 2.2 GHz base frequency Up to 4.1 GHz max. turbo frequency with Single P-core Technology12 MB cache, 4 cores, 8 threads Intel® UHD Graphics 730 Supports DDR4 memory up to 3200 MT/s data rate	x			х



Intel® Pentium® Processors (For FY22 Mini 400, need to add Pentium/Celeron 35W CPU)	<u>Mini</u>	<u>SFF</u>	<u>TWR</u>	<u>AiO</u>
Intel® Pentium® Gold G-7400 Processor¹ 46W 3.7 GHz base frequency 6 MB cache, 2 cores, 4 threads Intel® UHD Graphics 710 Supports DDR4 memory up to 3200 MT/s data rate		х	х	х
Intel® Pentium® Gold G-7400T Processor¹ 35W 3.1 GHz base frequency 6 MB cache, 2 cores, 4 threads Intel® UHD Graphics 710 Supports DDR4 memory up to 3200 MT/s data rate	X			х
Intel® Celeron® 6900 Processor¹ 46W 3.4 GHz base frequency 4 MB cache, 2 cores, 2 threads Intel® UHD Graphics 710 Supports DDR4 memory up to 3200 MT/s data rate		х	x	х
Intel® Celeron® 6900T Processor¹ 35W 2.8 GHz base frequency 4 MB cache, 2 cores, 2 threads Intel® UHD Graphics 710 Supports DDR4 memory up to 3200 MT/s data rate	х			х



<u>Mini</u>	<u>SFF</u>	<u>TWR</u>	<u>AiO</u>
	х	x	х
х			х
X			х
	х	х	х
х			х
			X
		1	
	x	x	x
х			х
	x	x	x x x x x x x x x x x x x x x x x x x

<sup>1.</sup> Multi-core is designed to improve performance of certain software products. Not all customers or software applications will necessarily benefit from use of this technology. Performance and clock frequency will vary depending on application workload and your hardware and software configurations. Intel's numbering, branding and/or naming is not a measurement of higher performance.

2. Intel® Turbo Boost technology requires a PC with a processor with Intel® Turbo Boost capability. Intel® Turbo Boost performance varies depending on hardware, software and overall system configuration. See www.intel.com/technology/turboboost for more information.

3. Intel vPro® requires Windows 10 Pro 64 bit or higher, a vPro supported processor, vPro enabled chipset, vPro enabled wired LAN and/or Wi-Fi GE WLAN and TPM 2.0. Some functionality requires additional 3rd party software in order to run. Features of vPro® Essentials and Enterprise vary. See <a href="http://intel.com/vpro">http://intel.com/vpro</a>.



Intel® 14 <sup>th</sup> Generation Core™ Processors	<u>Mini</u>	<u>SFF</u>	TWR	<u>AiO</u>
Intel® Core™ i7-14700 with Intel UHD Graphics 770 (1.5 GHz E-core base frequency, 2.1 GHz P-core base frequency, up to 4.2 GHz E-core Max Turbo frequency, up to 5.3 GHz P-core Max Turbo frequency, 33 MB L3 cache, 8 P-cores and 12 E-cores, 28 threads), supports Intel® vPro® Technology		х	х	x
Intel® Core™ i7-14700T with Intel UHD Graphics 770 (0.9 GHz E-core base frequency, 1.3 GHz P-core base frequency, up to 3.7 GHz E-core Max Turbo frequency, up to 5.0 GHz P-core Max Turbo frequency, 33 MB L3 cache, 8 P-cores and 12 E-cores, 28 threads), supports Intel® vPro® Technology	х			<u>x</u>
Intel® Core™ i5-14500 with Intel UHD Graphics 770 (1.9 GHz E-core base frequency, 2.6 GHz P-core base frequency, up to 3.7 GHz E-core Max Turbo frequency, up to 5.0 GHz P-core Max Turbo frequency, 24 MB L3 cache, 6 P-cores and 8 E-cores, 20 threads), supports Intel® vPro® Technology		х	х	х
Intel® Core™ i5-14500T with Intel UHD Graphics 770 (1.2 GHz E-core base frequency, 1.7 GHz P-core base frequency, up to 3.4 GHz E-core Max Turbo frequency, up to 4.8 GHz P-core Max Turbo frequency, 24 MB L3 cache, 6 P-cores and 8 E-cores, 20 threads), supports Intel® vPro® Technology	х			х
Intel® Core™ i3-14100 with Intel UHD Graphics 730 (3.5 GHz P-core base frequency, up to 4.7 GHz P-core Max Turbo frequency, 12 MB L3 cache, 4 P-cores, 8 threads)		х	х	х
Intel® Core™ i3-14100T with Intel UHD Graphics 730 (2.7 GHz P-core base frequency, up to 4.4 GHz P-core Max Turbo frequency, 12 MB L3 cache, 4 P-cores, 8 threads)	X			х
Intel® Core™ 300 with Intel UHD Graphics 710 (3.9 GHz P-core base frequency, 6 MB L3 cache, 2 P-cores, 4 threads)		х	х	Х
Intel® Core™ 300T with Intel UHD Graphics 710 (3.4 GHz P-core base frequency, 6 MB L3 cache, 2 P-cores, 4 threads)	X			х



Standard Features and Configurable Components (availability may vary by country)

### **GRAPHICS**

Integrated Graphics	<u>Mini</u>	<u>SFF</u>	<u>TWR</u>	<u>AiO</u>
Intel® UHD Graphics 770 (integrated on 12 <sup>th</sup> , 13 <sup>th</sup> & 14 <sup>th</sup> gen Core i7, Core i5-1x500 and Core i5-1x500T)	X	X	Х	X
Intel® UHD Graphics 730 (integrated on 12 <sup>th</sup> , 13 <sup>th</sup> & 14 <sup>th</sup> gen Core i3/i5-1x400, i5-1x400T)	X	X	Х	X
Intel® UHD Graphics 710 (integrated on Pentium® Gold, Celeron® and 300 series)	х	х	х	х

Optional Discrete Graphics Solutions	<u>Mini</u>	<u>SFF</u>	<u>TWR</u>	<u>AiO</u>
NVIDIA® GeForce® RTX 3050 8GB GDDR6 Graphics card			х	
NVIDIA® T400 4GB Graphics Card		X	X	
Intel® Arc A380 6GB GDDR6 Graphics card			X	
AMD Radeon™ 6300M with 2 GB GDDR6 Graphics				X
AMD Radeon™ RX 6300 2GB GDDR6 Graphics card		X	X	

<sup>1.</sup> Only available with the 12<sup>th</sup> Generation processors.

Adapters and Cables	<u>Mini</u>	<u>SFF</u>	<u>TWR</u>	<u>AiO</u>
HP DisplayPort™ Cable	Х	Х	Х	X
HP DisplayPort™ to DVI-D Adapter	Х	Х	Х	X
HP DisplayPort™ to HDMI True 4K Adapter	Х	Х	Х	X
HP DisplayPort™ to VGA Adapter	Х	Х	Х	X
HP USB to Serial Port Adapter	Х	Х	Х	X

### **STORAGE**

**NOTE:** Starting from November 1<sup>st</sup>, 2023, all shipments will require Windows to be installed when selecting a SSD. HDD can only be configured as additional data drives and not as the boot drive.

3.5 inc	ch SATA Hard Disk Drives (HDD)	<u>Mini</u>	<u>SFF</u>	<u>TWR</u>	<u>AiO</u>
1T	TB* 7200RPM SATA HDD		Х	Х	
2T	TB* 7200RPM SATA HDD		Х	Х	
2.5 inc	ch SATA Hard Disk Drives (HDD)	<u>Mini</u>	<u>SFF</u>	<u>TWR</u>	<u>AiO</u>
1T	TB* 7200RPM SATA HDD	Х			X



Standard Features and Configurable Components (availability may vary by country)

M.2 PCIe NMVe Solid State Drives (SSD)	<u>Mini</u>	<u>SFF</u>	<u>TWR</u>	<u>AiO</u>
256GB M.2 2280 PCIe NVMe SSD	X	X	X	X
512GB M.2 2280 PCIe NVMe SSD	Х	X	X	X
1TB M.2 2280 PCIe NVMe SSD	X	X	X	X
256GB M.2 2280 PCIe NVMe Three Layer Cell SSD <sup>1</sup>	X	X	X	X
512GB M.2 2280 PCIe NVMe Three Layer Cell SSD	Х	X	X	X
1TB M.2 2280 PCIe NVMe Three Layer Cell SSD	X	X	X	X
2TB M.2 2280 PCIe NVMe Three Layer Cell SSD	X	X	X	Х
256GB M.2 2280 PCIe NVMe Self Encrypted OPAL2 Three Layer Cell SSD <sup>1</sup>	X	X	X	X
512GB M.2 2280 PCIe NVMe Self Encrypted OPAL2 Three Layer Cell SSD	X	X	X	Х
256GB M.2 2280 PCIe OPAL2 NVMe SSD	X	X	Х	X

**NOTE\*:** For hard drives and solid state drives, GB = 1 billion bytes. TB = 1 trillion bytes. Actual formatted capacity is less. Up to 36 GB (for Windows) of system disk is reserved for the system recovery software.

**NOTE\*\***: Storage DriveLock does not work with Self Encrypting or Optane based storage.

<sup>1.</sup> Only available with the 12<sup>th</sup> Generation processors.

Optical Disc Drives	<u>Mini</u>	<u>SFF</u>	<u>TWR</u>	<u>AiO</u>
HP 9.5mm Slim DVD-ROM Drive <sup>1</sup>		X	X	X
HP 9.5mm Slim DVD Writer Drive		Х	Х	X

<sup>1.</sup> HD-DVD disks cannot be played on this drive. No support for DVD-RAM. Actual speeds may vary. Don't copy copyright-protected materials. Double Layer discs can store more data than single layer discs. Discs burned with this drive may not be compatible with many existing single-layer DVD drives and players.

Med	lia Card Reader	<u>Mini</u>	<u>SFF</u>	<u>TWR</u>	<u>AiO</u>
	SD 4.0 with 5-in-1 Interface (Supports SD, SDXC, SDHC, UHS-I, UHS-II)		Х	Х	
	SD 3.0 with 4-in-1 Interface (Supports SD, SDXC, SDHC, UHS-I)				Х

### **MEMORY**

	<u>Mini</u>	<u>SFF</u>	<u>TWR</u>	<u>AiO</u>
DDR4-3200 (Transfer rates up to 3200 MT/s), Max 64 GB, 2 SO-DIMM	Х			X
DDR4-3200 (Transfer rates up to 3200 MT/s), Max 64 GB, 2 U-DIMM		X	Х	
DDR5-4800 (Transfer rates up to 4800 MT/s), Max 64 GB, 2 U-DIMM		Х	Х	
DDR5-4800 (Transfer rates up to 4800 MT/s) Max 64 GB, 2 SO-DIMM	X			X
DDR5-5600 (Transfer rates up to 5600 MT/s), Max 64 GB, 2 U-DIMM		Х	Х	



Standard Features and Configurable Components (availability may vary by country)

Memory Configuration	<u>Mini</u>	<u>SFF</u>	<u>TWR</u>	<u>AiO</u>
4GB (4GB x 1)	Х	X	X	X
8GB (4GB x 2)	Х	X	X	Х
8GB (8GB x 1)	Х	X	X	X
16GB (8GB x 2)	Х	X	X	X
16GB (16GB x 1)	Х	X	X	X
32GB (16GB x 2)	Х	X	X	X
32GB (32GB x 1)	Х	X	X	X
64GB (32GB x 2)	X	X	Х	Х

**NOTE:** For systems configured with more than 3GB of memory and a 32-bit operating system, all memory may not be available due to system resource requirements. Addressing memory above 4GB requires a 64-bit operating system.

**NOTE:** Memory modules support data transfer rates up to 3200 MT/s respectively depending on memory module used; actual data rate is determined by the system's configured processor. See processor specifications for supported memory data rate.

**NOTE:** All memory slots are customer accessible / upgradeable.

**NOTE**: Memory speed 3200 MT/s can be achieved via two UDIMMs per channel (2DPC) when populated with the same part number.

**NOTE:** Memory modules support data transfer rates up to 5600/MTs requires selected i5, i7 or i9 CPUs. Memory configuration without selected CPUs support data transfer rates up to 4800 MT/s.



Standard Features and Configurable Components (availability may vary by country)

### **NETWORKING/COMMUNICATIONS**

Ethe	ernet (RJ-45)	<u>Mini</u>	<u>SFF</u>	<u>TWR</u>	<u>AiO</u>
	Intel® I219-LM 1 Gigabit Network Connection LOM (vPro®)	X	X	X	Х
	Network Adapter Intel FoxPond1 I225-T1 2.5GbE		Х	X	

#### Wireless

Intel® Wi-Fi 6E² AX211 + Bluetooth® 5.3 wireless card (802.11AX 2x2 vPro®, supporting gigabit data rate³)4.5	X	Х	Х	Х
Intel® Wi-Fi 6E² AX211 + Bluetooth® 5.3 wireless card (802.11AX 2x2 non-vPro®, supporting gigabit data rate³) <sup>4,5</sup>	Х	х	х	Х
Realtek Wi-Fi 6 <sup>2</sup> RTL8852BE 802.11ax 2x2 with Bluetooth® 5.3 wireless card	X	X	X	Х
Realtek RTL8821CE 802.11ac <sup>5</sup> 1x1 with Bluetooth® 4.2 wireless card	Х	X	X	X

- 1. Only available with Intel Core 14th Gen processors.
- 2. Wi-Fi 6E requires a Wi-Fi 6E router, sold separately, to function in the 6GHz band. Availability of public wireless access points limited. Wi-Fi 6E is backwards compatible with prior 802.11 specs. And available in countries where Wi-Fi 6E is supported. Wi-Fi 6E is designed to support gigabit data rate when transferring files between two devices connected to the same router. Requires a wireless router, sold separately, that supports 80MHz and higher channels.
- 3. Wi-Fi 6 is designed to support gigabit data rate when transferring files between two devices connected to the same router. Requires a wireless router, sold separately, that supports 80MHz and higher channels.
- 4.The HP 400 G9 TWR/SFF requires Intel ® Core ™ processor with DDR5 memory modules to support Wi-Fi 6E and requires a Wi-Fi 6E router, sold separately, to function in the 6GHz band. Availability of public wireless access points limited. Wi-Fi 6E is backwards compatible with prior 802.11 specs. Available in countries where Wi-Fi 6E is supported. Wi-Fi 6E is backwards compatible with prior 802.11 specs. And available in countries where Wi-Fi 6E is supported. For HP 400 G9 TWR/SFF without Intel ® Core ™ processors and DDR5 memory modules, the product does not support Wi-Fi 6E standard and does not operate under 6GHz band. The products are compatible with 6GHz and other routers, sold separately, which have capability to operate in 2.4GHz and 5GHz, in compliance with Wi-Fi 6 and prior 802.11 specs. The actual throughput depends on network condition and router configuration. Internet service required and public wireless access points are limited.
- 5. Wireless access point and internet service required and sold separately. Availability of public wireless access points limited. Wi-Fi 5 (802.11 ac) is backwards compatible with prior 802.11 specs.

**NOTE:** Usage of the 6GHz band relies on Windows 11 Operating System support.

#### **KEYBOARDS AND POINTING DEVICES**

Keyboards	<u>Mini</u>	<u>SFF</u>	<u>TWR</u>	<u>AiO</u>
HP Business Slim PS/2 Wired Keyboard		Х	Х	
HP Wired Desktop 320K Keyboard	Х	Х	Х	Х
HP USB Business Slim Wired SmartCard CCID Keyboard	Х	Х	Х	X
HP 125 Wired Keyboard	Х	Х	Х	Х
HP 125 Antimicrobial Wired Keyboard (China Only)	Х	Х	Х	X

### **Keyboard & Mouse Combo**

HP 655 Wireless Keyboard and Mouse Combo	X	X	X	X



Standard Features and Configurable Components (availability may vary by country)

### Mouse

HP PS/2 Mouse		X	Х	
HP Wired Desktop 320M Mouse	X	Х	X	X
HP 125 Wired Mouse	Х	Х	Х	Х
HP 125 Wired Antimicrobial Mouse (China Only)	Х	Х	X	Х
HP 128 Wired Laser Mouse	Х	Х	Х	Х

**NOTE:** Availability may vary by country

### **SECURITY**

	<u>Mini</u>	<u>SFF</u>	<u>TWR</u>	<u>AiO</u>
TPM 2.0 (FW: 15.21) endpoint security controller (Infineon SLB9672/Nuvoton NPCT760HABYX) Common Criteria EAL4+ Certified. FIPS 140-2 Level 2 Certified.	X	х	х	х
Intrusion Sensor (Optional)		X	X	
Intrusion Sensor (integrated in the system board, can be enabled/disabled through BIOS)	х			Х
Support for chassis cable lock devices	X (10 mm barrel or smaller)	х	х	х
Support for chassis padlocks devices	X	Х	X	
Support for table lock				X
SATA port disablement (via BIOS)	X	X	X	
Serial, USB enable/disable (via BIOS)	X	X	X	X
Intel® Identify Protection Technology (IPT) <sup>1</sup>	X	X	X	X
Removable media write/boot control	X	X	X	X
Power-on password (via BIOS)	X	X	X	X
Setup password (via BIOS)	X	X	X	X

<sup>1.</sup> Models configured with Intel® Core™ processors have the ability to utilize advanced security protection for online transactions. IPT, used in conjunction with participating web sites, provides double identity authentication by adding a hardware component in addition to the usual user name and password. IPT is initialized through an HP Client Security module



Standard Features and Configurable Components (availability may vary by country)

### **PORTS**

ernal Slots and Ports	<u>Mini</u>	<u>SFF</u>	<u>TWR</u>	<u>AiO</u>
M.2 PCIe	(1) M.2 PCIe x1 2230	(1) M.2 PCIe x1	(1) M.2 PCIe x1	(1) M.2 PCIe x1
	(for WLAN/BT)	2230 (for	2230 (for	2230 (for WLAN)
	(1) M.2 PCle x4 2280	WLAN/BT1)	WLAN/BT/storage1)	(1) M.2 PCle x4
	(for storage)	(1) M.2 PCle x4	(1) M.2 PCle x4	2280 (for storage)
		2280 (for storage)	2280 (for storage)	(1) M.2 PCle x3
				2280 (for storage)
PCI Express v4.0 x1		1	1	
PCI Express v4.0 x16		1	1	
PCI x1			1	
SATA port		2	3	
Integrated SATA storage connector	1			

<sup>1.</sup> Optional.

**NOTE**: For Desktop Mini with M.2 Storage config, there will be no SATA drive bracket. If you plan to use or upgrade the storage with any 2.5" SATA drive, please select a DM SATA Drive Bracket (available as both factory configured and after market option). **NOTE**: PCI slots for TWR are full height and SFF are low profile.



Bays	<u>Mini</u>	<u>SFF</u>	<u>TWR</u>	<u>AiO</u>
9.5mm Slim Optical Disc Drive (ODD)		1	1	1 <sup>1</sup>
SD Card Reader <sup>1</sup> (optional)		1	1	1
2.5" Internal Storage Drive	1			1
3.5" Internal Storage Drive		1	2	

<sup>1.</sup> Must be configured at time of purchase

<sup>2.</sup> Need to be configured at the time of purchase, either SATA or the ODD can only be selected one at the same time.

andard User Accessible Ports	<u>Mini</u>	<u>SFF</u>	<u>TWR</u>	<u>AiO</u>
Type-A Hi-Speed USB 480Mbps signaling rate port		2 (rear)	2 (rear)	
Type-A SuperSpeed USB 5Gbps signaling rate port	2 (rear)	3 (rear)	3 (rear)	2 (rear)
Type-A SuperSpeed USB 10Gbps signaling rate port	2 (front) 1 (rear)	3 (front)	3 (front)	2 (rear) 1 (side)
Type-C <sup>®</sup> SuperSpeed USB 10Gbps signaling rate port		1 (front)	1 (front)	1 (side)
Type-C® SuperSpeed USB 20Gbps signaling rate port	1 (front)			
Video	2 DisplayPort™ 1.4a (rear) 1 HDMI 2.1a (rear)	1 DisplayPort™ 1.4a (rear) 1 HDMI 1.4b (rear)	1 DisplayPort™ 1.4a (rear) 1 HDMI 1.4b (rear)	1 DisplayPort™1.4a 1 HDMI-in (Rear) 1.4b
Audio	1 Combo Audio Jack with CTIA and headset support (front)	1 Combo Audio Jack with CTIA & OMTP and headset support (front) 1 Audio-Line- in/Line out (rear)	OMTP and headset	1 Combo Audio Jack with CTIA and OMTP headset support (side)
Network Interface	1 RJ45 (rear)	1 RJ45 (rear)	1 RJ45 (rear)	1 RJ45 (rear)

<sup>1.</sup> Upgradeable to SuperSpeed USB 10Gbps signaling rate port if configured with additional digital video port via Flex Port 1 and/or Intel® vPro®



Standard Features and Configurable Components (availability may vary by country)

## Rear Configurable Non-PCIe/PCI Slot User Accessible Ports

ible Port 1, choice of one ne following:	<u>Mini</u>	<u>SFF</u>	<u>TWR</u>	<u>AiO</u>
Type-A USB		2 Type-A SuperSpeed USB 5Gbps signaling rate port	2 Type-A SuperSpeed USB 5Gbps signaling rate port (rear)	
Type-C <sup>®</sup> USB	1 SuperSpeed USB 10Gbps signaling rate port w/ DisplayPort™ Alt Mode and power intake via USB Type-C® Power Delivery up to 100W	1 SuperSpeed USB 10Gbps signaling rate port w/ DisplayPort™ Alt Mode	1 SuperSpeed USB 10Gbps signaling rate port w/ DisplayPort™ Alt Mode	1 SuperSpeed USB 10Gbps signaling rate port w/ DisplayPort™ Alt Mode
Video	1 DisplayPort™ 1.4a <u>or</u> HDMI 2.1a <u>or</u> VGA	1 DisplayPort™ 1.4a <u>or</u> HDMI 2.1a <u>or</u> VGA	1 DisplayPort™ 1.4a <u>or</u> HDMI 2.1a <u>or</u> VGA	1 DisplayPort™ 1.4a <u>or</u> HDMI 2.1a or USB-C
Serial (RS-232)	1 <sup>1</sup>	1	1	1

### 1. Sold separately or as an optional feature

(1) Flexible Port 2, choice of one of the following:	<u>Mini</u>	<u>SFF</u>	<u>TWR</u>	<u>AiO</u>
Type-A USB	2 Hi-Speed USB 480Mbps signaling rate port <sup>1</sup>		1 Type-A SuperSpeed USB 5Gbps signaling rate port <sup>2</sup> (front)	
Serial (RS-232)	1 <sup>1</sup>			
2 <sup>nd</sup> External antenna	1 <sup>1</sup>			

<sup>1.</sup> Must be configured at time of purchase

<sup>2.</sup> Front flex IO – Dual USB port and SD card reader can only select one at the same time.

Standard Features and Configurable Components (availability may vary by country)

### **USB SPECIFICATION AND MARKETING NAME MAPPING TABLE**

Marketing Name	Technical Terminology
Hi-Speed USB 480Mbps signaling rate	USB 2.0
SuperSpeed USB 5Gbps signaling rate	USB 3.2 Gen 1
SuperSpeed USB 10Gbps signaling rate	USB 3.2 Gen 2
SuperSpeed USB 20Gbps signaling rate	USB 3.2 Gen 2x2



Standard Features and Configurable Components (availability may vary by country)

### SOFTWARE COMPONENTS AND APPLICATIONS WITH WINDOWS

#### Software

HP Easy Clean<sup>1</sup>

**HP PC Hardware Diagnostics UEFI** 

**HP Desktop Support Utilities** 

**HP Privacy Settings** 

**HP Setup Integrated 00BE** 

HP Support Assistant<sup>2</sup>

myHP with Multicamera support (AIO&Mini)3

**HP Notifications** 

**HP Connection Optimizer** 

HP Smart Support<sup>4</sup>

HP Services Scan<sup>5</sup>

Microsoft Office<sup>6</sup>

Miro<sup>7</sup>

### **Manageability Features**

**HP Connect<sup>8</sup>** 

HP Image Assistant (download)

HP Manageability Integration Kit (download) (Win 10 Only)9

HP Client Management Script Library (download)

HP Patch Assistant (download)10

**HP Driver Packs (download)** 

HP Cloud Recovery<sup>11</sup>

**HP Client Catalog (download)** 

### **Security Features**

HP Wolf Security for Business<sup>12</sup> includes HP Sure Click<sup>13</sup> and HP Sure Sense<sup>14</sup>

HP Sure Start<sup>15</sup>

HP Tamper Lock<sup>16</sup>

HP Sure Admin<sup>17</sup>

Secured-Core PC (AIO&Mini)18

Windows Hello Enhanced Sign-in Security (ESS) (AIO)<sup>19</sup>

### **BIOS**

HP BIOSphere<sup>20</sup>
HP Secure Erase<sup>21</sup>
HP DriveLock & Automatic DriveLock
BIOS Update via Network
Absolute Persistence Module<sup>22</sup>
Power-On Authentication<sup>23</sup>
Microsoft 3rd Party UEFI CA Enable

- 1. HP Easy Clean requires Windows 10 RS3 and will disable the keyboard, touchscreen, and clickpad only. Ports are not disabled. See user guide for cleaning instructions.
- 2. HP Support Assistant is available on Windows. For more information, please visit http://www.support.hp.com/help/hp-support-assistant.

  3. MyHP with Multicamera support for Mini Desktop PC will only available on 13th processor and beyond.
- HP Smart Support automatically collects the telemetry necessary upon initial boot of the product to deliver device-level configuration data and health insights and is available preinstalled on select products, thru HP Factory Configuration Services; or it can be downloaded. For more information about how to enable HP Smart Support or for download, please visit <a href="https://www.hp.com/smart-support">https://www.hp.com/smart-support</a>.
- 5. HP Services Scan automatically collects the telemetry necessary upon initial boot of the product to deliver device-level configuration data and health insights and is available preinstalled on select products, thru HP Factory Configuration Services; or it can be downloaded. For more information about how to enable HP Smart Support or for download, please visit <a href="https://www.hp.com/smart-support">https://www.hp.com/smart-support</a>.
- 6. Microsoft 365 sold separately and requires Internet access for activation.



- 7. HP customers qualify for a 90 day trail of Miro, this offer ends September 2025. Complete terms and conditions are provided by Miro when accepting the offer.
- 8. HP Connect for Microsoft Endpoint Manager is available from the Azure Market Place for HP Pro, Elite, Z and Point-of-Sale PCs managed with Microsoft Endpoint Manager. Subscription to Microsoft Endpoint Manager required and sold separately. Network connection required.
- 9. HP Manageability Integration Kit can be downloaded from http://www.hp.com/go/clientmanagement.
- 10. HP Patch Assistant available on select HP PCs with the HP Manageability Kit that are managed through Microsoft System Center Configuration Manager. HP Manageability Integration Kit can be downloaded from http://www8.hp.com/us/en/ads/clientmanagement/overview.html.
- 11. HP Cloud Recovery is available for Z by HP, HP Elite and Pro desktops and laptops PCs with Intel® or AMD processors and requires an open, wired network connection. Note: You must back up important files, data, photos, videos, etc. before use to avoid loss of data. Detail, please refer to: https://support.hp.com/us-en/document/c05115630.
- 12. HP Wolf Security for Business requires Windows 10 or 11 Pro or higher, includes various HP security features and is available on HP Pro, Elite, RPOS and Workstation products. See product details for included security features.
- 13. HP Sure Click requires Windows 10 Pro or higher or Enterprise. See https://bit.ly/2PrLT6A\_SureClick for complete details.
- 14. HP Sure Sense is available on select HP PCs with Windows 10 Pro, Windows 10 Enterprise, Windows 11 Pro, or Windows 11 Enterprise OS.
- 15. HP Sure Start is available on select HP PCs and requires Windows 10 and higher
- 16. HP Tamper Lock can be Enabled/disabled by customers or IT administrator with administrator authority.
- 17. HP Sure Admin requires HP G8 or newer platforms, Windows 10 or higher, HP BIOS, HP Manageability Kit or KMS Service from
- http://www.hp.com/go/clientmanagement and HP Sure Admin Local Access Authenticator smartphone app from the Android or Apple store 18. Secured-Core PC Enable requires an Intel® vPro®, AMD Ryzen™ Pro processor or Qualcomm® processor with SD850 or higher and requires 8 GB or more system memory. Secured-core PC is enabled from the factory.
- 19. Requires a Windows Hello webcam or fingerprint reader.
- 20. HP BIOSphere features may vary depending on the platform and configuration.
- 21. HP Secure Erase for the methods outlined in the National Institute of Standards and Technology Special Publication 800-88 "Clear" sanitation method. HP Secure Erase does not support platforms with Intel® Optane™.
- 22. Absolute firmware module is shipped turned off and can only be activated with the purchase a license subscription and full activation of the software agent. License subscriptions can be purchased for terms ranging multiple years. Service is limited, check with Absolute for availability outside the U.S. Certain conditions apply. For full details visit: http://www.absolute.com/about/legal/agreements/absolute.
- 23. Ensures that only authorized users can start up the PC or access the BIOS by requiring user authentication using a password prior to system start-up.



Standard Features and Configurable Components (availability may vary by country)

### **UNIT ENVIRONMENT AND OPERATING CONDITIONS**

General Unit Operating Guidelines

- Keep the computer away from excessive moisture, direct moisture and the extremes of heat and cold, to ensure that unit is operated within the specified operating range.
- Leave a 10.2 cm (4 in) clearance on all vented sides of the computer to permit the required airflow.
- Never restrict airflow into the computer by blocking any vents or air intakes.
- Do not stack computers on top of each other or place computers so near each other that they are subject to each other's re-circulated or preheated air.
- Occasionally clean the air vents on the front, back, and any other vented side of the computer. Lint, dust and other foreign matter can block the vents and limit the airflow.
- If the computer is to be operated within a separate enclosure, intake and exhaust ventilation must be provided on the enclosure, and the same operating guidelines listed above will still apply.

Temperature Range Operating: 5° to 35° C<sup>1</sup>

Non-Operating for AiO: -20° to 60° C¹

Non-Operating for MT/SFF/DM: -30° to 60° C1

Relative Humidity Operating: 10% to 90% (non-condensing at ambient)

Non-operating: 5% to 95% (non-condensing at ambient)

Maximum Altitude Operating: 5000m

(unpressurized) Non-operating: 50000ft (15240 m)

1. Operating temperature is de-rated 1.0 deg C per 300 m (1000 ft) to 3000 m (10,000 ft) above sea level, no direct sustained sunlight. Maximum rate of change is 10 deg C/Hr. The upper limit may be limited by the type and number of options installed.



Standard Features and Configurable Components (availability may vary by country)

### **ENVIRONMENTAL & INDUSTRY**

### HP Pro Mini 400 G9 Desktop PC

& declarations	labeled with one or more of these	the process of being certified to the e marks:	Tottowing approvats and may be
	IT ECO declaration		
	US ENERGY STAR®	(5545)	
	_ = -	gement Program (FEMP)	
	• EPEAT Climate+ registe status in your country.*	red in the United States. See http://v	www.epeat.net for registration
	TCO Certified		
	China Energy Conservati	on Program (CECP)	
		tal Protection Administration (SEPA)	
	<ul> <li>Taiwan Green Mark</li> </ul>		
	<ul> <li>Korea Eco-label</li> </ul>		
	<ul> <li>Japan PC Green label</li> </ul>		
	Commission Regulation	(EC) No 617/2013 (ErP Lot 3)	
	NOTE*: Based on US EPEAT® regis	stration according to IEEE 1680.1-20	018 EPEAT®. EPEAT® status
	varies by country. Visit http://ww	w.epeat.net for more information.	
Sustainable Impact	Ocean-bound plastic in Frai		
Specifications	• 40% post-consumer recycle	ed plastic²	
	Low halogen <sup>3</sup> Outside Boy and corrugated	d cushions are 100% sustainably sou	irced and recyclable <sup>4</sup>
		inside box is 100% sustainably sou	
	Bulk packaging available <sup>6</sup>		
System Configuration		nergy Consumption and Declared No	ise Emissions data for the
Energy Consumption	Desktop model is based on a Typi	ically Configured Desktop.	T
(in accordance with US			
ENERGY STAR® test	115VAC, 60Hz	230VAC, 50Hz	100VAC, 60Hz
method)			
Normal Operation	7.23 W	7.31 W	7.07 W
(Short idle) Normal Operation			
(Long idle)	2.16 W	2.24 W	2.01 W
Sleep	2.14 W	2.21 W	1.99 W
Off	0.62 W	0.7 W	0.47 W
	NOTE: Energy efficiency data listed is	s for an ENERGY STAR® certified product	if offered within the model family.
		GY STAR® Logo are certified with the ap	
		AR® specifications for computers. If a mo	
		energy efficiency data listed is for a typi pply, and a Microsoft Windows® operati	
Heat Dissipation*	115VAC, 60Hz	230VAC, 50Hz	100VAC, 50Hz
Normal Operation (Short idle)	24.7 BTU/hr	25 BTU/hr	24.2 BTU/hr
Normal Operation	7.4.DTU/b	7.7.DTU/b	C O DTIL/b
(Long idle)	7.4 BTU/hr	7.7 BTU/hr	6.9 BTU/hr
Sleep Off	7.3 BTU/hr	7.6 BTU/hr	6.8 BTU/hr
	2.1 BTU/hr	2.41 BTU/hr	1.6 BTU/hr



	NOTE: Heat di hour.	ssipation is calculated based on the meas	ured watts, assuming the service level is attained for one
Declared Noise Emissions (in accordance with ISO 7779 and ISO 9296)		Sound Power (L <sub>WAd</sub> , bels)	Sound Pressure (L <sub>pAm</sub> , decibels)
Typically Configured – Idle		2.9	17
Fixed Disk – Random writes		3.0	19
Longevity and upgrading	features and • 2 SODIMM I • Interchang	or components contained in the proc memory slots eable M.2 PCIe NVME SSD & 2.5" SATA	•
Batteries	This battery( Batteries use Mercury great Cadmium great	s) in this product comply with EU Dire ed in the product do not contain: eter than 1ppm by weight eater than 20ppm by weight CR2032 (coin cell)	ctive 2006/66/EC
Additional Information	• This produce 2011/65/EC. • This HP produce 2011/65/EC. • This HP produce 2011/65/EC. • This produce 301/EC. • This produce 301/EC.	t is in compliance with the Restriction duct is designed to comply with the W002/96/EC. It is in compliance with California Propforcement Act of 1986). It is weighing over 25 grams used in the ct contains a minimum of 35% post-coived post-consumer recycled plastic.* It is 95.1% recycle-able when properly	
Packaging Materials	External:	PAPER/Paper	562g
(vary by country)	Internal:	PAPER/Molded Pulp	79g
Material Usage	the HP General http://www.  Asbestos  Certain Azc  Certain Bro  Cadmium  Chlorinated  Chlorinated  Halogenate  Lead carbo	ral Specification for the Environment a hp.com/hpinfo/globalcitizenship/envi Colorants minated Flame Retardants – may not I Hydrocarbons I Paraffins	substances in excess of regulatory limits (refer to



	Manageria Ovida Datharia
	Mercuric Oxide Batteries     Nickel
	Nickel – finishes must not be used on the external surface designed to be frequently handled or      sarried by the user.
	carried by the user.
	Ozone Depleting Substances     Delubracioned Biology (DDD-)
	Polybrominated Biphenyls (PBBs)  Polybrominated Biphenyls (PBBs)  Polybrominated Biphenyls (PBBs)
	Polybrominated Biphenyl Ethers (PBBEs)     Deliberation of Bibliography (PBBE)
	Polybrominated Biphenyl Oxides (PBBOs)
	Polychlorinated Biphenyl (PCB)
	Polychlorinated Terphenyls (PCT)
	• Polyvinyl Chloride (PVC) — except for wires and cables, and certain retail packaging has been
	voluntarily removed from most applications.
	• Radioactive Substances
	Tributyl Tin (TBT), Triphenyl Tin (TPT), Tributyl Tin Oxide (TBTO)
Packaging Usage	HP follows these guidelines to decrease the environmental impact of product packaging:
	Design packaging materials for ease of disassembly.
	Maximize the use of post-consumer recycled content materials in packaging materials.
	Use readily recyclable packaging materials such as paper and corrugated materials.
	Reduce size and weight of packages to improve transportation fuel efficiency.
	• Plastic packaging materials are marked according to ISO 11469 and DIN 6120 standards.
End-of-life Management	HP Inc. offers end-of-life HP product return and recycling programs in many geographic areas. To
and Recycling	recycle your product, please go to: http://www.hp.com/go/reuse-recycle or contact your nearest HP
	sales office. Products returned to HP will be recycled, recovered or disposed of in a responsible
	manner.
	The EU WEEE directive (2002/95/EC) requires manufacturers to provide treatment information for
	each product type for use by treatment facilities. This information (product disassembly
	instructions) is posted on the Hewlett Packard web site at: http://www.hp.com/go/recyclers. These
	instructions may be used by recyclers and other WEEE treatment facilities as well as HP OEM
	customers who integrate and re-sell HP equipment.
	Global Citizenship Report
	http://www.hp.com/hpinfo/globalcitizenship/gcreport/index.html
	Eco-label certifications
	http://www8.hp.com/us/en/hp-information/environment/ecolabels.html
	ISO 14001 certificates:
	http://www.hp.com/hpinfo/globalcitizenship/environment/pdf/PC_GBU_Product_Design_ISO_14K_
Factoria	Certificate.pdf and http://www.hp.com/hpinfo/globalcitizenship/environment/pdf/cert.pdf
Footnotes	1. Percentage of ocean-bound plastic contained in each component varies by product.
	2. Recycled plastic content percentage is based on the definition set in the IEEE 1680.1-2018 standard.
	3. External power supplies, WWAN modules, power cords, cables and peripherals excluded.
	4. 100% outer box packaging and corrugated cushions made from sustainably sourced certified and recycled
	fibers.  E. Fiber suchians made from 100% recycled wood fiber and organic materials.
	5. Fiber cushions made from 100% recycled wood fiber and organic materials. 6. Plastic cushions are made from >90% recycled plastic.
	o. I tablic cashions are made from 250% recycled plastic.
	111111111111111111111111111111111111111



Standard Features and Configurable Components (availability may vary by country)

### HP Pro SFF 400 G9 Desktop PC

<b>Eco-Label Certifications</b>	This product has received or is in	the process of being certified to the	following approvals and may be
& declarations	labeled with one or more of these		rottowing approvats and may be
& dectarations	IT ECO declaration	illurs.	
	US ENERGY STAR®		
	US Federal Energy Management	goment Program (EEMP)	
		ed in the United States. See http://w	www.opeat.not for registration
	status in your country.*	ed in the Officed States. See http://w	ww.epeat.net for registration
	TCO Certified		
		on Drogram (CCCD)	
	China Energy Conservation     China State Environment	al Protection Administration (SEPA)	
		at Protection Administration (SEPA)	
	<ul><li>Korea Eco-label</li><li>Japan PC Green label</li></ul>		
		(EC) No 617/2013 (ErP Lot 3)	
	Commission Regulation	(EC) NO 017/2013 (EIF E0(3)	
	NOTE*· Based on US EPEAT® regis	stration according to IEEE 1680.1-20	18 FPFΔT® FPFΔT® status
		w.epeat.net for more information.	TO EL ETT Status
	, , ,		
Sustainable Impact	<ul> <li>Ocean-bound plastic in S</li> </ul>		
Specifications	50% post-consumer recy	cled plastic	
	<ul> <li>Low halogen</li> </ul>		
		ted cushions are 100% sustainably s	
	· · · ·	on inside box is 100% sustainably so	ourced and recyclable
	Bulk packaging available	2	
System Configuration	The configuration used for the En	ergy Consumption and Declared Noi	se Emissions data for the
	Desktop model is based on a Typi		
Energy Consumption			
(in accordance with US	115VAC, 60Hz	230VAC, 50Hz	100VAC, 60Hz
ENERGY STAR® test	113VAC, BUNZ	230VAC, 30H2	100VAC, 60H2
method)			
Normal Operation	12.12 W	12.15 W	12.10 W
(Short idle)	12.12 **	12.13 W	12.10 W
Normal Operation	10.38 W	10.41 W	10.35 W
(Long idle)	10.36 W	10.41 W	10.55 W
Sleep	0.94 W	0.94 W	0.94 W
Off	0.78 W	0.78 W	0.78 W
		for an ENERGY STAR® certified product i GY STAR® Logo are certified with the app	
		R® specifications for computers. If a mod	
		energy efficiency data listed is for a typic	
	disk drive, a high efficiency	3,	3
	, and a Microsoft Windows® operating	rsystem	
	·	•	
Heat Dissipation*	115VAC, 60Hz	230VAC, 50Hz	100VAC, 60Hz
Normal Operation	41.34 BTU/hr	41.42 BTU/hr	41.26 BTU/hr
(Short idle)			
Normal Operation	35.40 BTU/hr	35.50 BTU/hr	35.28 BTU/hr
(Long idle)		2 20 DTII/b~	2 21 DTII/h~
Sleep Off	3.21 BTU/hr 2.65 BTU/hr	3.20 BTU/hr 2.64 BTU/hr	3.21 BTU/hr 2.64 BTU/hr
UII	ווו/טומ כס.ג	2.04 BTU/III	2.04 010/111



NOTE: Heat dissipation is calculated based on the measured watts, assuming the service level is attained for one	
hour.	

Declared Noise Emissions (in accordance with ISO 7779 and ISO 9296) Typically Configured – Idle Fixed Disk – Random writes		Sound Power (L <sub>WAd</sub> , bels) 3.3 4.6	Sound Pressure (L <sub>pAm</sub> , decibels) 23 36
Optical Drive sequential reads		3.2	23
Longevity and Upgrading	features and • 2 DIMM me • Interchange	or components contained in the promory slots eable M.2 PCIe NVME SSD & 2.5"/3.5"	•
Batteries	This battery(  Batteries use Mercury grea Cadmium gre  Battery size:	s) in this product comply with EU Direct ed in the product do not contain: heter than 1ppm by weight eater than 20ppm by weight CR2032 (coin cell)	ective 2006/66/EC
Additional Information	Battery type:		ns of Hazardous Substances (RoHS) directive -
Additional morning to	2011/65/EC. • This HP pro Directive – 20 • This product and Toxic En • Plastics par • This product 10% ITE-deri • This product *Recycled plas	duct is designed to comply with the N 002/96/EC. It is in compliance with California Pro forcement Act of 1986). Its weighing over 25 grams used in the It contains a minimum of 35% post-coved post-consumer recycled plastic. It is 92.1% recycle-able when proper	Waste Electrical and Electronic Equipment (WEEE)  position 65 (State of California; Safe Drinking Wate  peroduct are marked per ISO11469 and ISO1043.  consumer recycled (PCR) plastic (by wt.); including
Packaging Materials	External:	PAPER/Corrugated	1104 g
(vary by country)	Internal:	PAPER/Molded pulp PLASTIC/Polyethylene low density	462 g
Material Usage	the HP General http://www.l  • Asbestos  • Certain Azo  • Certain Bro  • Cadmium	does not contain any of the following al Specification for the Environment appropriate process of the following all Specification for the Environment appropriate process of the following appropria	g substances in excess of regulatory limits (refer to at



	Halogenated Diphenyl Methanes
	Lead carbonates and sulfates
	Lead and Lead compounds
	Mercuric Oxide Batteries
	Nickel – finishes must not be used on the external surface designed to be frequently handled or
	carried by the user.
	Ozone Depleting Substances
	Polybrominated Biphenyls (PBBs)
	Polybrominated Biphenyl Ethers (PBBEs)
	Polybrominated Biphenyl Oxides (PBBOs)
	Polychlorinated Biphenyl (PCB)
	Polychlorinated Terphenyls (PCT)
	<ul> <li>Polyvinyl Chloride (PVC) – except for wires and cables, and certain retail packaging has been</li> </ul>
	voluntarily removed from most applications.
	Radioactive Substances
	Tributyl Tin (TBT), Triphenyl Tin (TPT), Tributyl Tin Oxide (TBTO)
Packaging Usage	HP follows these guidelines to decrease the environmental impact of product packaging:
	Design packaging materials for ease of disassembly.
	Maximize the use of post-consumer recycled content materials in packaging materials.
	Use readily recyclable packaging materials such as paper and corrugated materials.
	<ul> <li>Reduce size and weight of packages to improve transportation fuel efficiency.</li> <li>Plastic packaging materials are marked according to ISO 11469 and DIN 6120 standards.</li> </ul>
	• Plastic packaging materials are marked according to 150 1 1469 and DIN 6 120 standards.
End-of-life Management	HP Inc. offers end-of-life HP product return and recycling programs in many geographic areas. To
and Recycling	recycle your product, please go to: http://www.hp.com/go/reuse-recycle or contact your nearest HP
	sales office. Products returned to HP will be recycled, recovered or disposed of in a responsible
	manner.
	The EU WEEE directive (2002/95/EC) requires manufacturers to provide treatment information for
	each product type for use by treatment facilities. This information (product disassembly
	instructions) is posted on the Hewlett Packard web site at: http://www.hp.com/go/recyclers. These
	instructions may be used by recyclers and other WEEE treatment facilities as well as HP OEM
	customers who integrate and re-sell HP equipment.
HP Inc. Corporate	For more information about HP's commitment to the environment:
Environmental	
Information	Global Citizenship Report
	http://www.hp.com/hpinfo/globalcitizenship/gcreport/index.html
	Eco-label certifications
	http://www8.hp.com/us/en/hp-information/environment/ecolabels.html
	ISO 14001 certificates:
	http://www.hp.com/hpinfo/globalcitizenship/environment/pdf/PC_GBU_Product_Design_ISO_14K_
	Certificate.pdf and http://www.hp.com/hpinfo/globalcitizenship/environment/pdf/cert.pdf



Standard Features and Configurable Components (availability may vary by country)

### HP Pro Tower 400/480 G9 PCI Desktop PC

d with one or more of these IT ECO declaration US ENERGY STAR® US Federal Energy Manag EPEAT® Climate+ register status in your country.* TCO Certified China Energy Conservation China State Environmental Taiwan Green Mark Korea Eco-label Japan PC Green label Commission Regulation (in the state of the sta	gement Program (FEMP) red in the United States. See http:// on Program (CECP) ral Protection Administration (SEP) (EC) No 617/2013 (ErP Lot 3) ation according to IEEE 1680.1-2018 Ext for more information.  peaker and Fan //cled plastic ted cushions are 100% sustainably ion inside box is 100% sustainably ergy Consumption and Declared N	//www.epeat.net for registration  A)  EPEAT®. EPEAT® status varies by  y sourced and recyclable y sourced and recyclable
*Based on US EPEAT® registra v. Visit http://www.epeat.ned Ocean-bound plastic in Sp 60% post-consumer recy Low halogen Outside Box and corrugat Molded Paper Pulp Cushid Bulk packaging available infiguration used for the End op model is based on a Typic	ation according to IEEE 1680.1-2018 E to the formore information.  peaker and Fan ycled plastic  ted cushions are 100% sustainably ion inside box is 100% sustainably ergy Consumption and Declared N cally Configured Desktop.	y sourced and recyclable y sourced and recyclable Hoise Emissions data for the
60% post-consumer recy Low halogen Outside Box and corrugat Molded Paper Pulp Cushic Bulk packaging available nfiguration used for the Enc up model is based on a Typic	rcled plastic  ted cushions are 100% sustainably on inside box is 100% sustainably ergy Consumption and Declared N cally Configured Desktop.	sourced and recyclable  loise Emissions data for the
op model is based on a Typio	cally Configured Desktop.	
		100VAC, 60Hz
115VAC, 60Hz		·
12.69 W	12.69 W	12.69 W
10.95 W	10.97 W	10.95 W
0.99 W	0.99 W	0.98 W
0.80 W	0.80 W	0.80 W
puters marked with the ENERG ion Agency (EPA) ENERGY STAF certified configurations, then e	R® specifications for computers. If a menergy efficiency data listed is for a ty	applicable U.S. Environmental nodel family does not offer ENERGY pically configured PC featuring a hard
115VAC, 60Hz	230VAC, 50Hz	100VAC, 60Hz
43.27 BTU/hr	43.28 BTU/hr	43.26 BTU/hr
37.35 BTU/hr	37.40 BTU/hr	37.34 BTU/hr
3.36 BTU/hr	3.37 BTU/hr	3.35 BTU/hr
	2.72 BTU/hr	2.71 BTU/hr
c	tion Agency (EPA) ENERGY STA certified configurations, then of ive, a high efficiency power sup 115VAC, 60Hz 43.27 BTU/hr	43.27 BTU/hr 43.28 BTU/hr 37.35 BTU/hr 37.40 BTU/hr 3.36 BTU/hr 3.37 BTU/hr



	Sound Power	Sound Pressure
		(L <sub>pAm</sub> , decibels)
(Ephili, decidets)		
	3.1	21
	3.2	22
	4.0	28
This product can be upgraded, possibly extending its useful life by several years. Upgradeable features and/or components contained in the product may include:  • 2 DIMM memory slots • Interchangeable M.2 PCIe NVME SSD & 2.5"/3.5" SATA HDD  Spare parts are available throughout the warranty period and or for up to "5" years after the end of		
	(s) in this product complies with FILDire	octive 2006/66/EC
Batteries used in the product do not contain: Mercury greater than 1ppm by weight Cadmium greater than 20ppm by weight  Battery size: CR2032 (coin cell)		
		of Hazardous Substances (RoHS) directive -
<ul> <li>2011/65/EC.</li> <li>This HP product is designed to complies with the Waste Electrical and Electronic Equipment (WEEE) Directive – 2002/96/EC.</li> <li>This product is in compliance with California Proposition 65 (State of California; Safe Drinking Water and Toxic Enforcement Act of 1986).</li> <li>This product is in compliance with the IEEE 1680.1 (EPEAT) standard at the ® Climate+ level, see <a href="http://www.epeat.net">http://www.epeat.net</a></li> <li>Plastics parts weighing over 25 grams used in the product are marked per IS011469 and IS01043.</li> <li>This product contains 44.4% post-consumer recycled plastic (by wt.)</li> <li>This product is 92.1% recycle-able when properly disposed of at end of life.</li> </ul>		
External:	PAPER/Corrugated	1110 g
		654 g
Internal:		
This product does not contain any of the following substances in excess of regulatory limits (refer to the HP General Specification for the Environment at http://www.hp.com/hpinfo/globalcitizenship/environment/pdf/gse.pdf):  • Asbestos  • Certain Azo Colorants  • Certain Brominated Flame Retardants – may not be used as flame retardants in plastics  • Cadmium  • Chlorinated Hydrocarbons  • Chlorinated Paraffins  • Formaldehyde  • Halogenated Diphenyl Methanes  • Lead carbonates and sulfates  • Lead and Lead compounds		
	Features and 2 DIMM me Interchang Spare parts a production. This battery Batteries use Mercury gree Cadmium gree Battery size: Battery type This product 2011/65/EC. This HP pro Directive – 2 This product and Toxic En This product http://www. Plastics pare This product http://www. Internal: This product the HP Gener http://www. Asbestos Certain Azo Certain Bro Cadmium Chlorinated Formaldeh Halogenate Halogenate Lead carbo	This product can be upgraded, possibly extending it features and/or components contained in the product 2 DIMM memory slots Interchangeable M.2 PCIe NVME SSD & 2.5"/3.5" S  Spare parts are available throughout the warranty production.  This battery(s) in this product complies with EU Directive Seater than 1ppm by weight Cadmium greater than 20ppm by weight  Battery size: CR2032 (coin cell)  Battery type: Lithium  This product is in compliance with the Restrictions 2011/65/EC. This HP product is designed to complies with the Virective Seater S



	<ul> <li>Nickel – finishes must not be used on the external surface designed to be frequently handled or carried by the user.</li> <li>Ozone Depleting Substances</li> <li>Polybrominated Biphenyls (PBBs)</li> <li>Polybrominated Biphenyl Ethers (PBBEs)</li> <li>Polybrominated Biphenyl Oxides (PBBOs)</li> <li>Polychlorinated Biphenyl (PCB)</li> <li>Polychlorinated Terphenyls (PCT)</li> <li>Polyvinyl Chloride (PVC) – except for wires and cables, and certain retail packaging has been</li> </ul>
	voluntarily removed from most applications. • Radioactive Substances • Tributyl Tin (TBT), Triphenyl Tin (TPT), Tributyl Tin Oxide (TBTO)
Packaging Usage	HP follows these guidelines to decrease the environmental impact of product packaging:  • Design packaging materials for ease of disassembly.
	Maximize the use of post-consumer recycled content materials in packaging materials.
	<ul> <li>Use readily recyclable packaging materials such as paper and corrugated materials.</li> <li>Reduce size and weight of packages to improve transportation fuel efficiency.</li> </ul>
	<ul> <li>Plastic packaging materials are marked according to ISO 11469 and DIN 6120 standards.</li> </ul>
End-of-life Management and Recycling	HP Inc. offers end-of-life HP product return and recycling programs in many geographic areas. To recycle your product, please go to: http://www.hp.com/go/reuse-recycle or contact your nearest HP sales office. Products returned to HP will be recycled, recovered or disposed of in a responsible manner.
	The EU WEEE directive (2002/95/EC) requires manufacturers to provide treatment information for each product type for use by treatment facilities. This information (product disassembly instructions) is posted on the Hewlett Packard web site at: http://www.hp.com/go/recyclers. These instructions may be used by recyclers and other WEEE treatment facilities as well as HP OEM customers who integrate and re-sell HP equipment.
HP Inc. Corporate	For more information about HP's commitment to the environment:
Environmental Information	Global Citizenship Report
	http://www.hp.com/hpinfo/globalcitizenship/gcreport/index.html
	Eco-label certifications http://www8.hp.com/us/en/hp-information/environment/ecolabels.html
	ISO 14001 certificates:
	http://www.hp.com/hpinfo/globalcitizenship/environment/pdf/PC_GBU_Product_Design_ISO_14K_ Certificate.pdf
	and http://www.hp.com/hpinfo/globalcitizenship/environment/pdf/cert.pdf



	h G9 All-in-One Desktop PC		
Eco-Label Certifications & declarations  Sustainable Impact Specifications	This product has received or is in the pwith one or more of these marks:  IT ECO declaration  US ENERGY STAR®  US Federal Energy Managem  EPEAT® Climate+ registered in your country.  TCO Certified  China Energy Conservation F  China State Environmental F  Taiwan Green Mark  Korea Eco-label  Japan PC Green label  Commission Regulation (EC)  Ocean-bound plastic in CPU  45% post-consumer recycle  External Power Supply 90%	nent Program (FEMP) in the United States. See http://ww Program (CECP) Protection Administration (SEPA)  No 617/2013 (ErP Lot 3)  Fan and Speaker d plastic	wing approvals and may be labeled
	Recycled Plastic cushions	cushions are 100% sustainably sour	,
System Configuration	The configuration used for the Energy based on a "Typically Configured Desk		nissions data for the Desktop model is
Energy Consumption (in accordance with US ENERGY STAR® test method)	115VAC, 60Hz	230VAC, 50Hz	100VAC, 60Hz
Normal Operation (Short idle)	16.13 W	16.47 W	16.25 W
Normal Operation (Long idle)	4.60 W	4.73 W	4.87 W
Sleep Off	1.75 W 0.67 W	1.76 W 0.62 W	1.73 W 0.62 W
	NOTE: Energy efficiency data listed is HP computers marked with the ENERG Protection Agency (EPA) ENERGY STAF	for an ENERGY STAR® certified produ Y STAR® Logo are certified with the a R® specifications for computers. If a r nergy efficiency data listed is for a ty	nct if offered within the model family. applicable U.S. Environmental model family does not offer ENERGY pically configured PC featuring a hard
Heat Dissipation*	115VAC, 60Hz	230VAC, 50Hz	100VAC, 60Hz
Normal Operation (Short idle)	55 BTU/hr	56 BTU/hr	55 BTU/hr
Normal Operation (Long idle)	15 BTU/hr	16 BTU/hr	17 BTU/hr
Sleep	6 BTU/hr	6 BTU/hr	6 BTU/hr
Off	2 BTU/hr 2 BTU/hr 2 BTU/hr  NOTE: Heat dissipation is calculated based on the measured watts, assuming the service level is attained for one hour.		
Declared Noise Emissions	Sound Power (Lwad, bels)		Sound Pressure (L <sub>PAm</sub> , decibels)



(in accordance with ISO 7779 and ISO 9296)				
Typically Configured – Idle		2.6		15
Fixed Disk – Random writes		2.6		16
Optical Drive – Sequential reads		4.7		35
Longevity and Upgrading	This product can be upgraded, possibly extending its useful life by several years. Upgradeable features and/or components contained in the product may include:  • 2 SODIMM memory slots  Spare parts are available throughout the warranty period and or for up to "5" years after the end of production.			
Batteries	This battery(	s) in this product comply with EU Direct	tive 2006/66/EC	
	Batteries used in the product do not contain: Mercury greater than 1ppm by weight Cadmium greater than 20ppm by weight  Battery size: CR2032 (coin cell) Battery type: Lithium			
Additional Information	<ul> <li>This product is in compliance with the Restrictions of Hazardous Substances (RoHS) directive – 2011/65/EC.</li> <li>This HP product is designed to comply with the Waste Electrical and Electronic Equipment (WEEE) Directive – 2002/96/EC.</li> <li>This product is in compliance with California Proposition 65 (State of California; Safe Drinking Water and Toxic Enforcement Act of 1986).</li> <li>This product is in compliance with the IEEE 1680 (EPEAT) standard, see <a href="http://www.epeat.net">http://www.epeat.net</a>.</li> <li>Plastics parts weighing over 25 grams used in the product are marked per IS011469 and IS01043.</li> <li>This product contains a minimum of 50% post-consumer recycled (PCR) plastic (by wt.); including 10% ITE-derived post-consumer recycled plastic.*</li> <li>This product is 95.9% recycle-able when properly disposed of at end of life.</li> </ul> *Recycled plastic content percentage is based on the definition set in the IEEE 1680.1-2018 standard.			
Packaging Materials	External:	PAPER/Corrugated		2072 g
(vary by country)		Paper/Paperboard		1040 g
	Internal:	PLASTIC/EPE (Expanded Polyethylen		182 g
	<b>-</b> 1 1 1	PLASTIC/Polyethylene low density -		45 g
	The plastic packaging material contains at least 0.0% recycled content.  The corrugated paper packaging materials contains at least 90.0% recycled content.			
Material Usage				
material Usage	This product does not contain any of the following substances in excess of regulatory limits (refer to the HP General Specification for the Environment at <a href="http://www.hp.com/hpinfo/globalcitizenship/environment/pdf/gse.pdf">http://www.hp.com/hpinfo/globalcitizenship/environment/pdf/gse.pdf</a> ):  • Asbestos  • Certain Azo Colorants  • Certain Brominated Flame Retardants – may not be used as flame retardants in plastics  • Cadmium  • Chlorinated Hydrocarbons  • Chlorinated Paraffins  • Formaldehyde  • Halogenated Diphenyl Methanes			



Г	T
	• Lead carbonates and sulfates
	• Lead and Lead compounds
	Mercuric Oxide Batteries     Nickel finishes must not be used on the external surface designed to be frequently bandled or
	Nickel – finishes must not be used on the external surface designed to be frequently handled or
	carried by the user.
	Ozone Depleting Substances     Debit has princed a Rich courte (RRRs)
	Polybrominated Biphenyl Fibers (PBBS)     Polybrominated Biphenyl Fibers (PBBS)
	<ul> <li>Polybrominated Biphenyl Ethers (PBBEs)</li> <li>Polybrominated Biphenyl Oxides (PBBOs)</li> </ul>
	Polybronimated Biphenyl (PCB)
	Polychlorinated Diphenyl (PCD)     Polychlorinated Terphenyls (PCT)
	Polyvinyl Chloride (PVC) — except for wires and cables, and certain retail packaging has been
	voluntarily removed from most applications.
	Radioactive Substances
	• Tributyl Tin (TBT), Triphenyl Tin (TPT), Tributyl Tin Oxide (TBTO)
<u> </u>	
Packaging Usage	HP follows these guidelines to decrease the environmental impact of product packaging:
	• Eliminate the use of heavy metals such as lead, chromium, mercury and cadmium in packaging materials.
	• Eliminate the use of ozone-depleting substances (ODS) in packaging materials.
	Design packaging materials for ease of disassembly.
	Maximize the use of post-consumer recycled content materials in packaging materials.
	• Use readily recyclable packaging materials such as paper and corrugated materials.
	Reduce size and weight of packages to improve transportation fuel efficiency.
	Plastic packaging materials are marked according to ISO 11469 and DIN 6120 standards.
End-of-life Management and Recycling	HP Inc. offers end-of-life HP product return and recycling programs in many geographic areas. To recycle your product, please go to: http://www.hp.com/go/reuse-recycle or contact your nearest HP sales office. Products returned to HP will be recycled, recovered or disposed of in a responsible manner.
	The EU WEEE directive (2002/95/EC) requires manufacturers to provide treatment information for each product type for use by treatment facilities. This information (product disassembly instructions) is posted on the Hewlett Packard web site at: http://www.hp.com/go/recyclers. These instructions may be used by recyclers and other WEEE treatment facilities as well as HP OEM customers who integrate and re-sell HP equipment.  Global Citizenship Report
	http://www.hp.com/hpinfo/globalcitizenship/gcreport/index.html Eco-label certifications
	http://www8.hp.com/us/en/hp-information/environment/ecolabels.html
	ISO 14001 certificates:
	http://h20195.www2.hp.com/V2/GetDocument.aspx?docname=c04755842 and
	http://www.hp.com/hpinfo/globalcitizenship/environment/pdf/cert.pdf
	Percentage of ocean-bound plastic contained in each component varies by product
footnotes	
footnotes	Recycled plastic content percentage is based on the definition set in the IEEE 1680.1-2018 standard.
footnotes	Recycled plastic content percentage is based on the definition set in the IEEE 1680.1-2018
footnotes	<ul> <li>Recycled plastic content percentage is based on the definition set in the IEEE 1680.1-2018 standard.</li> <li>External power supplies, WWAN modules, power cords, cables and peripherals excluded.</li> <li>100% outer box packaging and corrugated cushions made from sustainably sourced certified and</li> </ul>

Standard Features and Configurable Components (availability may vary by country)

#### **SERVICE AND SUPPORT**

On-site Warranty<sup>1</sup>: One-year (1-1-1) limited warranty delivers one year of on-site, next business day<sup>2</sup> service for parts and labor support. Service offers terms up to 5 years by choosing an optional HP Care Pack. To choose the right level of service for your HP product, visit HP Care Pack Central: http://www.hp.com/qo/cpc.<sup>3</sup>

- 1. Terms and conditions may vary by country. Certain restrictions and exclusions apply. Other warranty variations may be offered in your region.
- 2. On-site service may be provided pursuant to a service contract between HP and an authorized HP third-party provider and is not available in certain countries. Global service response times are based on commercially reasonable best effort and may vary by country.
- 3. Service levels and response times for HP Care Packs may vary depending on your geographic location. Service starts on date of hardware purchase. Restrictions and limitations apply. For details, visit www.hp.com/go/cpc. HP services are governed by the applicable HP terms and conditions of service provided or indicated to Customer at the time of purchase. Customer may have additional statutory rights according to applicable local laws, and such rights are not in any way affected by the HP terms and conditions of service or the HP Limited Warranty provided with your HP Product.



Technical Specifications - Processors

#### **PROCESSORS**

#### 12th /13th/14th Generation Intel® Core™ Processors1

All HP ProDesk & ProOne 400 Business PC models featuring this technology include processors that are part of the Intel® Stable Image Platform Program (SIPP) designed to ensure the stability promise inherent in the value proposition of the HP ProDesk and ProOne 400 Business PC.

Intel® Advanced Management Technology (AMT)¹ v16 – An advanced set of remote management features and functionality which provides network administrators the latest and most effective tools to remotely discover, heal, and protect networked client systems regardless of the system's health or power state. AMT 16 includes the following advanced management functions:

- Support for configuration of Intel® AMT 16.0 capabilities
- · No reset after provisioning
- Support for Intel® Enterprise Digital Fence
- The Platform Discovery Utility can now discover these additional Intel® products:
  - Intel® Identity Protection Technology with One Time Password
  - Public Key Infrastructure
  - Multi Factor Authentication
- Profile Editor and Profile Editor Plugin Interface
- Required Permissions for Solutions Framework

1. Intel® Active Management Technology requires an Intel® AMT-enabled chipset, network hardware and software, as well as connection with a power source and a corporate network connection. Setup requires configuration by the purchaser and may require scripting with the management console or further integration into existing security frameworks to enable certain functionality. It may also require modifications of implementation of new business processes.





Technical Specifications - Display Panel Specifications

#### **DISPLAY PANEL SPECIFICATIONS**

**NOTE:** All specifications represent the typical specifications provided by HP's component manufacturers; actual performance may vary either higher or lower.

#### HP ProOne 440 23.8 inch G9 All-in-One Desktop PC

#### 23.8" diagonal IPS widescreen WLED backlit anti-glare LCD (1920 x 1080)

Projected Capacitive Touch supports up to 10 touch-points

Support HW low blue light feature

Type IPS WLED Backlit LCD Active area (mm) 527.04 x 296.46 Native Resolution (HxV) 1920 x 1080

**Refresh Rate** 60 Hz @ 1920 x 1080

Aspect ratio 16:9

**Pixel pitch (HxV)(mm)** 0.2745 x 0.2745

Contrast ratio 1000:1

Brightness\* 300nits\*

Viewing angle (HxV) 178° x 178°

Backlight lamp life (to half brightness) 30,000 hours minimum

**Color support** Up to 16.7 million colors with 8 Bit(6 Bit + FRC)

Color gamutsRGB 99%Anti-glareYesResponse Time14ms

**Default color temperature** Warm (6500K)

#### 23.8" diagonal IPS widescreen WLED backlit anti-glare LCD (1920 x 1080) non-touch

Support HW low blue light feature

Type IPS WLED Backlit LCD
Active area (mm) 527.04 x 296.46
Native Resolution (HxV) 1920 x 1080

**Refresh Rate** 60 Hz @ 1920 x 1080

Aspect ratio 16:9

**Pixel pitch (HxV)(mm)** 0.2745 x 0.2745

Contrast ratio1000:1Brightness\*250nits\*Viewing angle (HxV)178° x 178°

**Backlight lamp life (to half brightness)** 30,000 hours minimum

**Color support** Up to 16.7 million colors with 8 Bit(6 Bit + FRC)

Color gamutNTSC 72%Anti-glareYesResponse Time14ms

**Default color temperature** Warm (6500K)

<sup>\*</sup>Actual brightness will be lower with touchscreen

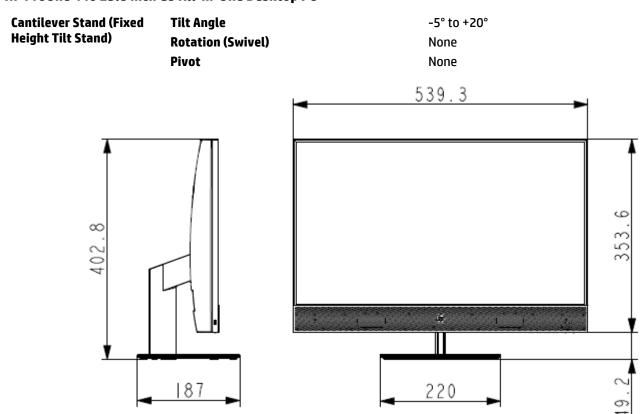


<sup>\*</sup>Actual brightness will be lower with touchscreen

Technical Specifications - All-in-One Stand Specifications

#### **ALL-IN-ONE STAND SPECIFICATIONS**

### HP ProOne 440 23.8 inch G9 All-in-One Desktop PC





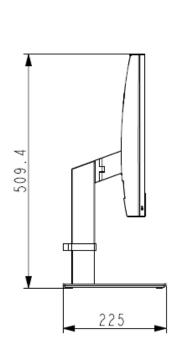
Technical Specifications - All-in-One Stand Specifications

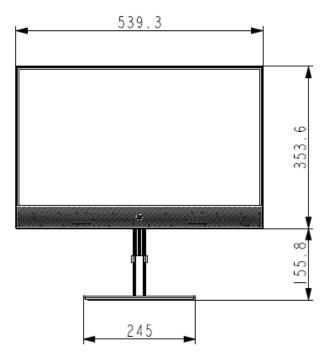
Adjustable Height Stand Height Adjustment (Landscape Mode) 5.12 in / 130mm Height Adjustment (Portrait Mode) N/A

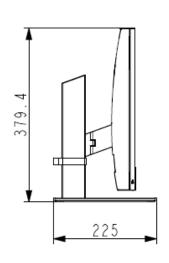
Tilt Angle -5° to +20°

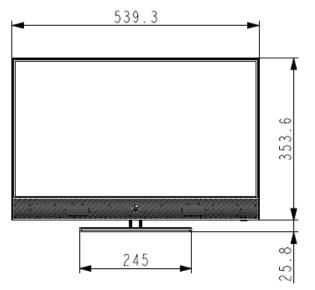
Rotation (Swivel) ±45°

Pivot None

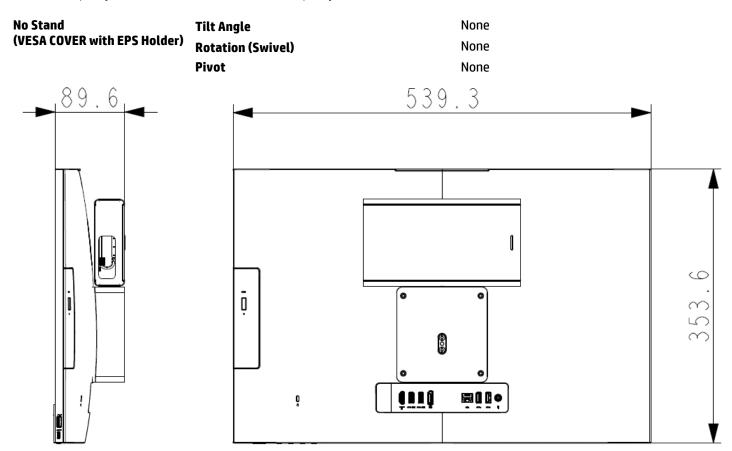








Technical Specifications - All-in-One Stand Specifications





Technical Specifications – Graphics

#### **GRAPHICS**

## HP Pro Mini 400 G9 Desktop PC Intel® UHD Graphics (integrated)

**Graphics Controller** Integrated

DisplayPort™ Multimode capable; supports HDCP, Display Port Audio , HBR2 link rates and Multi-Stream

Technology for a maximum of 3 displays connected to any output controlled by Intel®

Graphics

**HDMI (on board/optional)** Supports HDMI 2.1 features

Supports HDCP 2.3

Supports audio over HDMI

VGA (optional) VGA output

**USB-C® DP Alt Mode(optional)** DisplayPort™ over the USB-C® module

Memory The actual amount of maximum graphics memory can be >4GB. System memory is allocated

for graphics as needed using Intel's Dynamic Video Memory Technology (DVMT), to provide

an optimal balance between graphics and system memory use.

Maximum Color Depth up to 16 bits/color

Graphics/Video API Support HEVC 10b Enc/12b Dec HW

VP9 12b Dec HW

HDR Rec. 2020 DX12

 Max. Resolution (HDMI)
 4096 x 2160@60Hz

 Max. Resolution (DP)
 4096 x 2304@60Hz

 Max Resolution (optional VGA)
 2048 x 1536@60Hz

 Max Resolution (optional DP)
 5120 x 2160@60Hz

 Max Resolution (optional HDMI)
 3840 x 2160@60Hz



Technical Specifications – Graphics

### HP Pro SFF 400 G9 Desktop PC Intel® HD Graphics (integrated)

VGA Controller Integrated

DisplayPort™ Multimode capable; supports HDCP, Display Port Audio, Onboard support HBR2 link

rates/option DP support to HBR3 and Multi-Stream Technology for a maximum of 3 displays

connected to any output controlled by Intel® Graphics

HDMI (onboard / optional) Supports HDMI 2.1 features (onboard HDMI support HDMI 1.4; Option HDMI support HDMI 2.1)

Supports HDCP 2.3 (Support HDCP 1.4/2.3)

Supports audio over HDMI

VGA (optional) VGA output

**USB-C® DP Alt Mode (optional)** DisplayPort™ over the optional USB-C® module (Support DP1.4 HBR2)

Memory The actual amount of maximum graphics memory can be >4GB. System memory is allocated

for graphics as needed using Intel's Dynamic Video Memory Technology (DVMT), to provide

an optimal balance between graphics and system memory use.

Maximum Color Depth up to 16 bits/color

Graphics/Video API Support HEVC 10b Enc/12b Dec HW

VP9 12b Dec HW à AV1 decode support 8/10b, 4:2:0

HDR Rec. 2020 DX12

 Max. Resolution (VGA Option)
 2048 x 1536@60Hz

 Max. Resolution (Onboard HDMI)
 1920 x 1080@60Hz

 Max. Resolution (Option HDMI)
 3840 x 2160@60Hz

Max. Resolution (On board DP)HBR2: 4096 x 2304@60hz 24 bppMax. Resolution (Option DP)HBR3: 5120 x3200 @60hz 24 bppMax. Resolution (Option Type C)DP HBR2: 4096 x2304 @60hz 24bpp

#### NVIDIA® Quadro T400 2GB Graphics Card

 Engine Clock
 2100 MHz

 Memory Clock
 5001 MHz

 Memory Size (width)
 2GB (64-bit)

 Memory Type
 256M x 16 GDDR6

 Max. Resolution (DP)
 7680x4320@120Hz

Multi Display Support3 displaysHDCP ComplianceYesRear I/O connectors (bracket)mDPx3

Cooling (active/passive) Active fan-sink (Active cooling with dynamic speed)

Total power consumption (W) 30W

PCB form-factor with bracket LP PCB with LP bracket



Technical Specifications – Graphics

#### **NVIDIA® T400 4GB Graphics Card**

Engine Clock2100 MHzMemory Clock5001 MHzMemory Size (width)4GB (64-bit)Memory Type512M x 16 GDDR6

**Max. Resolution (DP)** 7680x4320@120Hz

Multi Display Support 3 displays

**HDCP Compliance** Yes **Rear I/O connectors (bracket)** mDPx3

**Cooling (active/passive)** Active fan-sink (Active cooling with dynamic speed)

**Total power consumption (W)** 30W

PCB form-factor with bracket LP PCB with LP bracket

#### AMD Radeon™ RX 6300 2GB GDDR6 Graphics card

**Engine Clock** Base: 1512 Mhz Boost: 2040 Mhz

Memory Size / Width 2GB / 32bit

**Graphic Memory Type / Clock** 512Mx32 GDDR6 ,1 pcs / 16Gbps

 Max. Resolution (HDMI)
 7680x4320@60Hz

 Max. Resolution (DP)
 7680x4320@120Hz

Multi Display Support 2 displays

**HDCP Compliance** Yes

Rear I/O connectors (bracket) HDMIx1+ DPx1 (LP)

**Cooling (active/passive)** Active **Total power consumption (W)** 57W

Form-factor X:160.2mm/Y:68.9mm/Z: 22.6mm PCB with single slot



Technical Specifications – Graphics

#### HP Pro Tower 400 G9 Desktop PC

Intel® HD Graphics (integrated)

VGA Controller Integrated

DisplayPort™ Multimode capable; supports HDCP, Display Port Audio, Onboard support HBR2 link

rates/option DP support to HBR3 and Multi-Stream Technology for a maximum of 3 displays

connected to any output controlled by Intel® Graphics

HDMI (onboard / optional) Supports HDMI 2.1 features (onboard HDMI support HDMI 1.4; Option HDMI support HDMI 2.1)

Supports HDCP 2.3 (Support HDCP 1.4/2.3)

Supports audio over HDMI

VGA (optional) VGA output

**USB-C® DP Alt Mode (optional)** DisplayPort™ over the optional USB-C® module (Support DP1.4 HBR2)

Memory The actual amount of maximum graphics memory can be >4GB. System memory is allocated

for graphics as needed using Intel's Dynamic Video Memory Technology (DVMT), to provide

an optimal balance between graphics and system memory use.

Maximum Color Depth up to 16 bits/color

Graphics/Video API Support HEVC 10b Enc/12b Dec HW

VP9 12b Dec HW à AV1 decode support 8/10b, 4:2:0

HDR Rec. 2020 DX12

 Max. Resolution (VGA Option)
 2048 x 1536@60Hz

 Max. Resolution (Onboard HDMI)
 1920 x 1080@60Hz

 Max. Resolution (Option HDMI)
 3840 x 2160@60Hz

Max. Resolution (On board DP)HBR2: 4096 x 2304@60hz 24 bppMax. Resolution (Option DP)HBR3: 5120 x3200 @60hz 24 bppMax. Resolution (Option Type C)DP HBR2: 4096 x2304 @60hz 24bpp

#### NVIDIA® Quadro T400 2GB Graphics Card

 Engine Clock
 2100 MHz

 Memory Clock
 5001 MHz

 Memory Size (width)
 2GB (64-bit)

 Memory Type
 256M x 16 GDDR6

 Max. Resolution (DP)
 7680x4320@120Hz

Multi Display Support 3 displays
HDCP Compliance Yes
Rear I/O connectors (bracket) mDPx3

**Cooling (active/passive)** Active fan-sink (Active cooling with dynamic speed)

Total power consumption (W) 30W

PCB form-factor with bracket LP PCB with LP bracket

#### **NVIDIA® T400 4GB Graphics Card**

 Engine Clock
 2100 MHz

 Memory Clock
 5001 MHz

 Memory Size (width)
 4GB (64-bit)

 Memory Type
 512M x 16 GDDR6

 Max. Resolution (DP)
 7680x4320@120Hz

Multi Display Support3 displaysHDCP ComplianceYesRear I/O connectors (bracket)mDPx3

**Cooling (active/passive)** Active fan-sink (Active cooling with dynamic speed)



### Technical Specifications – Graphics

Total power consumption (W) 30W

PCB form-factor with bracket LP PCB with LP bracket

### NVIDIA® GeForce® RTX 3050 8GB GDDR6 Graphics Card

**Engine Clock** Base: 1515 Mhz Boost: 1755 Mhz

Frame Buffer Size / Width 8GB/128bit

**Graphic Memory Type / Clock** 512Mx32 GDDR6 @ 4 pcs/14Gbps

 Max. Resolution (HDMI)
 7680x4320@60Hz

 Max. Resolution (DP)
 7680x4320@60Hz

Multi Display Support 4 displays

**HDCP Compliance** Yes

Rear I/O connectors (bracket) HDMIx1+ DPx3

**Cooling (active/passive)** Active fansink with 4 pin fan control

**Total power consumption (W)** 120W

Form-factor ATX (X:144.7mm/Y:111.15mm/Z: 36.70mm) PCB with ATX dual slot bracket

NOTE: PCIe 2x4 power connector requires for RTX3050 with 400W PSU

#### Intel® Arc™ A380 6GB GDDR6 Graphics card4

Engine Clock 2150Mhz
Frame Buffer Size / Width 6GB/96bit

Graphic Memory Type / ClockGDDR6 ,3 pcs/15.5GbpsMax. Resolution (HDMI)4096 x2160@60HzMax. Resolution (DP)7680x4320@60Hz

Multi Display Support 4 displays

**HDCP Compliance** Yes

Rear I/O connectors (bracket) DP x3 + HDMI x1

**Cooling (active/passive)** Active **Total power consumption (W)** 75W

#### AMD Radeon™ RX 6300 2GB GDDR6 Graphics card

**Engine Clock** Base: 1512 Mhz Boost: 2040 Mhz

Memory Size / Width 2GB / 32bit

**Graphic Memory Type / Clock** 512Mx32 GDDR6 ,1 pcs / 16Gbps

 Max. Resolution (HDMI)
 7680x4320@60Hz

 Max. Resolution (DP)
 7680x4320@120Hz

Multi Display Support 2 displays

**HDCP Compliance** Yes

**Rear I/O connectors (bracket)** HDMIx1+ DPx1 (LP)

**Cooling (active/passive)** Active **Total power consumption (W)** 57W

**Form-factor** X:160.2mm/Y:68.9mm/Z: 22.6mm PCB with single slot



Technical Specifications – Graphics

#### HP ProOne 440 23.8 INCH G9 ALL-IN-ONE DESKTOP PC

Intel® UHD Graphics (integrated)

**Graphics Controller** Integrated

**DisplayPort™** Multimode capable; supports HDCP, Display Port Audio , HBR2 link rates and Multi-Stream

Technology for a maximum of 3 displays connected to any output controlled by Intel®

**Graphics** 

**HDMI (onboard / optional)** Supports HDMI 2.1 features

Supports HDCP 2.3

Supports audio over HDMI

**USB-C® DP Alt Mode (optional)** DisplayPort™ over the USB-C® module

Memory The actual amount of maximum graphics memory can be >4GB. System memory is allocated

for graphics as needed using Intel's Dynamic Video Memory Technology (DVMT), to provide

an optimal balance between graphics and system memory use.

Maximum Color Depth up to 16 bits/color

Graphics/Video API Support HEVC 10b Enc/12b Dec HW

VP9 12b Dec HW

HDR Rec. 2020 DX12

 Max. Resolution (HDMI)
 4096 x 2160@60Hz

 Max. Resolution (DP)
 4096 x 2304@60Hz

 Max. Resolution (Optional VGA)
 2048 x 1536@60Hz

 Max. Resolution (Optional DP)
 5120 x 2160@60Hz

 Max. Resolution (Optional HDMI)
 3840 x 2160@60Hz

#### AMD Radeon™ RX 6300 2GB GDDR6 Graphics card

**Engine Clock** Base: 1512 Mhz Boost: 2040 Mhz

Memory Size / Width 2GB / 32bit

**Graphic Memory Type / Clock** 512Mx32 GDDR6 ,1 pcs / 16Gbps

**HDCP Compliance** Yes **Total power consumption (W)** 25W



Technical Specifications – Storage

#### **STORAGE**

**NOTE:** Starting from November 1<sup>st</sup>, 2023, all shipments will require Windows to be installed when selecting a SSD. HDD can only be configured as additional data drives and not as the boot drive.

#### 1TB 7200RPM 3.5in SATA HDD

Capacity 1TB

**Rotational Speed** 7,200 rpm **Interface** SATA 6 Gb/s **Buffer Size** 64MB

 Logical Blocks
 1,953,525,168

 Seek Time
 11 ms (Average)

 Height
 1in/2.54cm

Width (nominal) Media diameter: 3.5 in/8.89 cm

Physical size: 4 in/10.2 cm

**Operating Temperature** 41° to 131° F (5° to 55° C)

**NOTE:** For storage drives, GB = 1 billion bytes. TB = 1 trillion bytes. Actual formatted capacity is less. Up to 36GB (for Windows) is reserved for system recovery software.

#### 2TB 7200RPM 3.5in SATA HDD

Capacity 2TB

Rotational Speed7,200 rpmInterfaceSATA 6 Gb/sBuffer Size128MB

 Logical Blocks
 3,907,050,336

 Seek Time
 11 ms (Average)

 Height
 1.028in/26.11mm

Width (nominal) Media diameter: 3.5 in/8.89 cm

Physical size: 4 in/10.2 cm

**Operating Temperature** 41° to 131° F (5° to 55° C)

**NOTE:** For storage drives, GB = 1 billion bytes. TB = 1 trillion bytes. Actual formatted capacity is less. Up to 36GB (for Windows) is reserved for system recovery software.

#### 1TB 7200RPM 2.5in SATA HDD

Capacity 1TB

**Rotational Speed** 7,200 rpm Interface SATA 6 Gb/s **Buffer Size** Up to 128MB **Logical Blocks** 1,953,525,168 **Seek Time** 12 ms (Average) 0.283 in/7.2 mm (Max) Height 2.75 in/70 mm (nominal) Width (nominal) 41° to 131° F (5° to 55° C) **Operating Temperature** 



Technical Specifications – Storage

**NOTE:** For storage drives, GB = 1 billion bytes. TB = 1 trillion bytes. Actual formatted capacity is less. Up to 36GB (for Windows) is reserved for system recovery software.

#### 256GB M.2 2280 PCIe NVMe SSD

Capacity 256GB
Interface PCIe NVMe
Minimum Sequential Read 2000 MB/s ±10%

Minimum Sequential Write 900 MB/s ±10%

Logical Blocks 500,118,192

Features TRIM; L1.2

**NOTE:** For storage drives, GB = 1 billion bytes. TB = 1 trillion bytes. Actual formatted capacity is less. Up to 36GB (for Windows) is reserved for system recovery software.

#### 512GB M.2 2280 PCIe NVMe SSD

Capacity512GBInterfacePCIe NVMe

 $\begin{tabular}{llll} \textbf{Minimum Sequential Read} & 2200 \ MB/s \pm 10\% \\ \textbf{Minimum Sequential Write} & 1000 \ MB/s \pm 10\% \\ \textbf{Logical Blocks} & 1,000,215,216 \\ \textbf{Features} & TRIM; L1.2 \\ \end{tabular}$ 

**NOTE:** For storage drives, GB = 1 billion bytes. TB = 1 trillion bytes. Actual formatted capacity is less. Up to 36GB (for Windows) is reserved for system recovery software.

#### 1TB M.2 2280 PCIe NVMe SSD

Capacity 1TB

Interface PCIe NVMe

 $\begin{tabular}{llll} \textbf{Minimum Sequential Read} & 2200 \, \text{MB/s} \pm 10\% \\ \textbf{Minimum Sequential Write} & 1600 \, \text{MB/s} \pm 10\% \\ \textbf{Logical Blocks} & 2,000,409,264 \\ \textbf{Features} & TRIM; L1.2 \\ \end{tabular}$ 

**NOTE:** For storage drives, GB = 1 billion bytes. TB = 1 trillion bytes. Actual formatted capacity is less. Up to 36GB (for Windows) is reserved for system recovery software.

#### 256GB M.2 2280 PCIe NVMe Three Layer Cell SSD

Capacity256GBInterfacePCIE Gen4x4Minimum Sequential Read4000 MB/s ±10%Minimum Sequential Write2000 MB/s ±10%Logical Blocks500,118,192

Features TRIM; L1.2; Pyrite 2.0

**NOTE:** For storage drives, GB = 1 billion bytes. TB = 1 trillion bytes. Actual formatted capacity is less. Up to 36GB (for Windows) is reserved for system recovery software.



Technical Specifications – Storage

#### 512GB M.2 2280 PCIe NVMe Three Layer Cell SSD

Capacity 512GB
Interface PCIE Gen4x4
Minimum Sequential Read 6400 MB/s ±10%
Minimum Sequential Write 3500 MB/s ±10%
Logical Blocks 1,000,215,216
Features TRIM; L1.2; Pyrite 2.0

**NOTE:** For storage drives, GB = 1 billion bytes. TB = 1 trillion bytes. Actual formatted capacity is less. Up to 36GB (for Windows) is reserved for system recovery software.

#### 1TB M.2 2280 PCIe NVMe Three Layer Cell SSD

Capacity 1TB

InterfacePCIE Gen4x4Minimum Sequential Read6400 MB/s ±10%Minimum Sequential Write5000 MB/s ±10%Logical Blocks2,000,409,264

Features TRIM; L1.2; Pyrite 2.0

**NOTE:** For storage drives, GB = 1 billion bytes. TB = 1 trillion bytes. Actual formatted capacity is less. Up to 36GB (for Windows) is reserved for system recovery software.

#### 2TB M.2 2280 PCIe NVMe Three Layer Cell SSD

Capacity 2TB

 Interface
 PCIE Gen4x4

 Minimum Sequential Read
 6400 MB/s ±10%

 Minimum Sequential Write
 5000 MB/s ±10%

 Logical Blocks
 4,000,797,360

 Features
 TRIM; L1.2; Pyrite 2.0

**NOTE:** For storage drives, GB = 1 billion bytes. TB = 1 trillion bytes. Actual formatted capacity is less. Up to 36GB (for Windows) is reserved for system recovery software.

#### 256GB M.2 2280 PCIe NVMe Self Encrypted OPAL2 Value SSD

Capacity256GBInterfacePCIE NVMeMinimum Sequential Read2000 MB/s ±10%Minimum Sequential Write900 MB/s ±10%Logical Blocks500,118,192

**Features** Pyrite 2.0; TRIM; L1.2

**NOTE:** For storage drives, GB = 1 billion bytes. TB = 1 trillion bytes. Actual formatted capacity is less. Up to 36GB (for Windows) is reserved for system recovery software.





Technical Specifications – Storage

#### 256GB M.2 2280 PCIe NVMe Self Encrypted OPAL2 Three Layer Cell SSD

256GB Capacity **Interface** PCIE Gen4x4 **Minimum Sequential Read** 4000 MB/s ±10% **Minimum Sequential Write** 2000 MB/s ±10% **Logical Blocks** 500,118,192

**Features** TRIM; L1.2; TCG Opal 2.0

NOTE: For storage drives, GB = 1 billion bytes. TB = 1 trillion bytes. Actual formatted capacity is less. Up to 36GB (for Windows) is reserved for system recovery software.

#### 512GB M.2 2280 PCIe NVMe Self Encrypted OPAL2 Three Layer Cell SSD

512GB Capacity **Interface** PCIE Gen4x4 **Minimum Sequential Read** 6400 MB/s ±10% **Minimum Sequential Write** 3500 MB/s ±10% **Logical Blocks** 1,000,215,216

**Features** TRIM; L1.2; TCG Opal 2.0

NOTE: For storage drives, GB = 1 billion bytes. TB = 1 trillion bytes. Actual formatted capacity is less. Up to 36GB (for Windows) is reserved for system recovery software.

#### **HP 9.5mm Slim DVD-ROM Drive**

Height 9.5 mm height

Orientation Either horizontal or vertical

Interface type SATA/ATAPI

Dimensions (W x H x D) 5.04 x 0.37 x 5.0 in (128 x 9.5 x 127 mm) without bezel

Weight (max) Up to 0.31 lb (140q) without bezel

**Read Speeds** DVD+R/-R/+RW/

> -RW/+R DL /-R DL Up to 8X DVD-ROM Up to 8X CD-ROM, CD-R Up to 24X CD-RW Up to 24X

(typical reads, including

settling)

**Access time** 

Random: DVD-ROM: 170 ms (typical), CD-ROM: 170 ms (typical) Full stroke: DVD-ROM: 320 ms (typical), CD-ROM: 320 ms (typical)

**Power** Source Slimline SATA DC power receptacle

> DC Power Requirement 5 VDC ± 5%-100 mV ripple p-p DC Current 5 VDC (< 1000 mA typical, 1600 mA maximum)

**Environmental conditions** Temperature 41° to 122° F (5° to 50° C)

(operating - non-condensing) Relative Humidity 10% to 80%

Maximum Wet Bulb Temperature 84° F (29° C)



Technical Specifications – Storage

#### **HP 9.5mm Slim DVD Writer Drive**

**Height** 9.5 mm height

**Orientation** Either horizontal or vertical

Interface type SATA/ATAPI

**Dimensions (W x H x D)** 5.04 x 0.37 x 5.0 in (128 x 9.5 x 127 mm) without bezel

Weight (max) Up to 0.31 lb (140 g) Without bezel

Write Speeds DVD-R DL - Up to 6X DVD+R - Up to 8X

DVD+RW - Up to 8X DVD+R DL - Up to 6X DVD-R - Up to 8X DVD-RW - Up to 6X CD-R - Up to 24X CD-RW - Up to 10X

Read Speeds DVD-RW, DVD+RW - Up to 8X

DVD-R DL, DVD+R DL - Up to 8X DVD+R, DVD-R - Up to 8X

DVD-ROM DL, DVD-ROM - Up to 8X

CD-ROM, CD-R - Up to 24X

CD-RW - Up to 24X

Access time Random DVD-ROM: 170 ms (typical), CD-ROM: 170 ms (typical) (typical reads, including Full Stroke DVD-ROM: 320 ms (typical), CD-ROM: 320 ms (typical)

settling) Stop Time 6 seconds (typical)

**Power** Source Slimline SATA DC power receptacle

DC Power Requirement 5 VDC ± 5%-100 mV ripple p-p DC Current 5 VDC (< 1000 mA typical, 1600 mA maximum)

**Environmental conditions** Temperature 41° to 122° F (5° to 50° C)

(operating - non-condensing) Relative Humidity 10% to 80%

Maximum Wet Bulb Temperature 84° F (29° C)





Technical Specifications – Networking

### **NETWORKING AND COMMUNICATIONS**

Intel® I219-LM 1 Gigabit Net	work Connection LOM (vPro®)
Connector	RJ-45
System Interface	PCI (Intel® proprietary) + SMBus
Data rates supported	10 Mbit/s operation (10BASE-T; IEEE 802.3i; IEEE 802.3 clauses 13-14)
	100 Mbit/s operation (100BASE-TX; IEEE 802.3u; IEEE 802.3 clauses 21-30)
	1000 Mbit/s operation (1000BASE-T; IEEE 802.3ab; IEEE 8023 clauses 40)
	Auto-Negotiation (Automatic Speed Selection)
	Full Duplex Operation at all Speeds, Half Duplex operation at 10 and 100 Mbit/s
IEEE Compliance	IEEE 802.1p QoS (Quality of Service) Support
_	IEEE 802.1q VLAN support
	IEEE 802.3x Flow Control (IEEE 802.3 clauses 31-32; configurable)
	IEEE 802.3az EEE (Energy Efficient Ethernet)
Performance	TCP/IP/UDP Checksum Offload (configurable)
	Protocol Offload (ARP & NS)
	Large send offload and Giant send offload
	Receiving Side Scaling (Hash Mode Only)
	Jumbo Frame 9K
Power consumption	Cable Disconnection: 25mW
-	100Mbps Full Run: 450mW
	1000bp Full Run: 1000mW
	WoL Enable (S3/S4/S5): 50mW
	WoL Disable (S3/S4/S5): 25mW
Power	ACPI compliant – multiple power modes
Management	Situation-sensitive features reduce power consumption
	Advanced link down power saving for reducing link down power consumption
Management Interface	Auto MDI/MDIX Crossover cable detection
IT Manageability	Wake-on-LAN from modern standby or sleep state (Magic Packet and Microsoft Wake-Up
-	Frame); Wake-on-LAN from off (Magic Packet only), Microsoft Windows Fast Startup must
	be disabled.
	PXE 2.1 Remote Boot
	Statistics Gathering (SNMP MIB II, Ethernet-like MIB, Ethernet MIB (802.3x, clause 30))
	Comprehensive diagnostic and configuration software suite
	Virtual Cable Doctor for Ethernet cable status
Security & Manageability	Intel® vPro® support with appropriate Intel® chipset components



Network Adapter Intel I	FoxPond1 I225-T1 2.5GbE
Connector	RJ-45
System Interface	PCI (Intel® proprietary) + SMBus
Data rates supported	1. 10 Mbit/s operation (10BASE-T; IEEE 802.3i; IEEE 802.3 clauses 13-14)
	2. 100 Mbit/s operation (100BASE-TX; IEEE 802.3u; IEEE 802.3 clauses 21-30)
	3. 1000 Mbit/s operation (1000BASE-T; IEEE 802.3ab; IEEE 802.3 clauses 40)
	4. 2.5 Gbit/s operation (2.5GBASE-T; IEEE 802.3bz Clause 126)
	5. Auto-Negotiation (Automatic Speed Selection)
	Full Duplex Operation at all Speeds, Half Duplex operation at 10, 100 & 1000 Mbit/s
IEEE Compliance	IEEE 802.1p QoS (Quality of Service) Support
-	IEEE 802.1q VLAN support
	IEEE 802.3x Flow Control (IEEE 802.3 clauses 31-32; configurable)
	IEEE 802.3az EEE (Energy Efficient Ethernet)
	IEEE 802.3i 10BASE-T
	IEEE 802.3u 100BASE-TX
	IEEE 802.3ab 1000BAE-T
	IEEE 802.3bz 2.5GBASE-T
Performance	TCP/IP/UDP Checksum Offload (configurable)
	Protocol Offload (ARP & NS)
	Large send offload and Giant send offload
	Receiving Side Scaling (Hash Mode Only)
	Jumbo Frame 9K
Power consumption	Cable Disconnection: 25mW
	100Mbps Full Run: 450mW
	1000bp Full Run: 1000mW
	WoL Enable (S3/S4/S5): 50mW
	WoL Disable (S3/S4/S5): 25mW
Power	ACPI compliant – multiple power modes
Management	Situation-sensitive features reduce power consumption
	Advanced link down power saving for reducing link down power consumption
Management Interface	Auto MDI/MDIX Crossover cable detection
IT Manageability	Wake-on-LAN from modern standby or sleep state (Magic Packet and Microsoft Wake-Up Frame);
	Wake-on-LAN from off (Magic Packet only), Microsoft Windows Fast Startup must be disabled.
	PXE 2.1 Remote Boot
	Statistics Gathering (SNMP MIB II, Ethernet-like MIB, Ethernet MIB (802.3x, clause 30))
	Comprehensive diagnostic and configuration software suite
	Virtual Cable Doctor for Ethernet cable status



Connector	RJ-45
System Interface	PCI (Intel proprietary) + SMBus
Data rates supported	1. 10 Mbit/s operation (10BASE-T; IEEE 802.3i; IEEE 802.3 clauses 13-14) 2. 100 Mbit/s operation (100BASE-TX; IEEE 802.3u; IEEE 802.3 clauses 21-30) 3. 1000 Mbit/s operation (1000BASE-T; IEEE 802.3ab; IEEE 802.3 clauses 40) 4. 2.5 Gbit/s operation (2.5GBASE-T; IEEE 802.3bz Clause 126) 5. Auto-Negotiation (Automatic Speed Selection) Full Duplex Operation at all Speeds, Half Duplex operation at 10 & 100 Mbit/s
IEEE Compliance	IEEE 802.1p QoS (Quality of Service) Support IEEE 802.1q VLAN support IEEE 802.3x Flow Control (IEEE 802.3 clauses 31-32; configurable) IEEE 802.3az EEE (Energy Efficient Ethernet) IEEE 802.3i 10BASE-T IEEE 802.3u 100BASE-TX IEEE 802.3ab 1000BAE-T IEEE 802.3bz 2.5GBASE-T
Performance	TCP/IP/UDP Checksum Offload (configurable) Protocol Offload (ARP & NS) Large send offload and Giant send offload Receiving Side Scaling(Hash Mode Only) Jumbo Frame 9K
Power consumption	Cable Disconnection: 25mW 100Mbps Full Run: 450mW 1000Mbp Full Run: 1000mW 2500Mbp Full Run: 4500mW WoL Enable(S3/S4/S5): 50mW WoL Disable(S3/S4/S5): 25mW
Power	ACPI compliant – multiple power modes
Management	Situation-sensitive features reduce power consumption Advanced link down power saving for reducing link down power consumption
Management Interface	Auto MDI/MDIX Crossover cable detection
IT Manageability	Wake-on-LAN from modern standby or sleep state (Magic Packet and Microsoft Wake-Up Frame); Wake-on-LAN from off (Magic Packet only) PXE 2.1 Remote Boot Statistics Gathering (SNMP MIB II, Ethernet-like MIB, Ethernet MIB (802.3x, clause 30)) Comprehensive diagnostic and configuration software suite Virtual Cable Doctor for Ethernet cable status



Realtek 802.11a/b/g/n/ac (	1x1) Wi Fi® and Bluetooth® 4.2 wireless card¹
Wireless LAN Standards	IEEE 802.11a
	IEEE 802.11b
	IEEE 802.11g
	IEEE 802.11n
	IEEE 802.11ac
	IEEE 802.11d
	IEEE 802.11e
	IEEE 802.11h
	IEEE 802.11i
	IEEE 802.11k
	IEEE 802.11r
	IEEE 802.11v
Interoperability	Wi-Fi® certified modules
Frequency Band	802.11b/g/n
	• 2.402 – 2.482 GHz
	802.11a/n/ac
	• 4.9 – 4.95 GHz (Japan)
	• 5.15 – 5.25 GHz
	• 5.25 – 5.35 GHz
	• 5.47 – 5.725 GHz
	• 5.825 – 5.850 GHz
Data Rates	• 802.11b: 1, 2, 5.5, 11 Mbps
	• 802.11g: 6, 9, 12, 18, 24, 36, 48, 54 Mbps
	• 802.11a: 6, 9, 12, 18, 24, 36, 48, 54 Mbps
	• 802.11n: max 150Mbps
	• 802.11ac: max 433.3Mbps
Modulation	Direct Sequence Spread Spectrum
	BPSK, QPSK, CCK, 16-QAM, 64-QAM, 256-QAM
Security <sup>2</sup>	• IEEE and Wi-Fi® certified 64 / 128 bit WEP encryption for a/b/g mode only
	AES-CCMP: 128 bit in hardware
	• 802.1x authentication
	• WPA, WPA2: 802.1x. WPA-PSK, WPA2-PSK, TKIP, and AES.
	WPA2 certification
	WPA3 certification
	• IEEE 802.11i
	• WAPI
Network Architecture	Ad-hoc (Peer to Peer)
Models	Infrastructure (Access Point Required)
Roaming	IEEE 802.11 compliant roaming between access points
Output Power <sup>3</sup>	• 802.11b: +14dBm minimum
-	• 802.11g: +12dBm minimum
	• 802.11a: +12dBm minimum
	• 802.11n HT20(2.4GHz): +12dBm minimum
	• 802.11n HT40(2.4GHz): +12dBm minimum
	• 802.11n HT20(5GHz): +10dBm minimum
	• 802.11n HT40(5GHz): +10dBm minimum
	• 802.11ac VHT80(5GHz): +10dBm minimum



Power Consumption	• Transmit mode 2.0 W
. ower consumption	• Receive mode 1.6 W
	• Idle mode (PSP) 180 mW (WLAN Associated)
	• Idle mode 50 mW (WLAN unassociated)
	Connected Standby 10mW  Particular department
	• Radio disabled 8 mW
Power Management	ACPI and PCI Express compliant power management 802.11 compliant power saving mode
Receiver Sensitivity <sup>4</sup>	802.11b, 1Mbps: -93.5dBm maximum
	802.11b, 11Mbps: -84dBm maximum
	802.11a/g, 6Mbps: -86dBm maximum
	802.11a/g, 54Mbps: -72dBm maximum 802.11n, MCS07: -67dBm maximum
	802.11n, MCS15: -64dBm maximum
	802.11ac, MCS0: -84dBm maximum
	802.11ac, MCS9: -59dBm maximum
Antenna type	High efficiency antenna.
	One embedded dual band 2.4/5 GHz antenna is provided to the card to support WLAN
	communications and Bluetooth communications
Form Factor	PCI-Express M.2 MiniCard
Dimensions	Type 2230: 2.3 x 22.0 x 30.0 mm
Weight	Type 2230: 2.8g
Operating Voltage	3.3v +/- 9%
Temperature	Operating: 14° to 158° F (–10° to 70° C)
	Non-operating: –40° to 176° F (–40° to 80° C)
Humidity	Operating: 10% to 90% (non-condensing)
	Non-operating: 5% to 95% (non-condensing)
Altitude	Operating: 0 to 10,000 ft (3,048 m)
	Non-operating: 0 to 50,000 ft (15,240 m)
LED Activity	LED Amber – Radio OFF;
	LED OFF – Radio ON
HP Integrated Module with Blue	etooth® 4.0/4.1/4.2 wireless card Technology
Bluetooth <sup>®</sup> Specification	4.0/4.1/4.2 wireless card Compliant
Frequency Band	2402 to 2480 MHz
Number of Available Channels	Legacy: 0~79 (1 MHz/CH)
	BLE: 0~39 (2 MHz/CH)
Data Rates and Throughput	Legacy: 3 Mbps data rate; throughput up to 2.17 Mbps
	BLE: 1 Mbps data rate; throughput up to 0.2 Mbps
	Legacy: Synchronous Connection Oriented links up to 3, 64 kbps, voice channels
	Legacy: Asynchronous Connection Less links 2178.1 kbps/177.1 kbps asymmetric (3-DH5) or 864 kbps symmetric (3-EV5)
	The Bluetooth component shall operate as a Class II Bluetooth device with a maximum transmit power of + 4 dBm for BR and EDR.
	Peak (Tx) 330 mW
	Peak (Rx) 230 mW
	Selective Suspend 17 mW
Transmit Power	USB 2.0 compliant



Power Consumption	Microsoft Windows Bluetooth Software
Bluetooth <sup>®</sup> Software Supported Link Topology	Microsoft Windows ACPI, and USB Bus Support
Power Management	FCC (47 CFR) Part 15C, Section 15.247 & 15.249
Certifications	4.0/4.1/4.2 Compliant
Power Management Certifications	ETS 300 328, ETS 300 826 Low Voltage Directive IEC950 UL, CSA, and CE Mark
Bluetooth® Profiles Supported	BT4.1-ESR 5/6/7 Compliance LE Link Layer Ping LE Dual Mode LE Link Layer LE Low Duty Cycle Directed Advertising LE L2CAP Connection Oriented Channels Train Nudging & Interlaced Scan BT4.2 ESR08 Compliance LE Secure Connection- Basic/Full LE Privacy 1.2 –Link Layer Privacy LE Privacy 1.2 –Extended Scanner Filter Policies LE Data Packet Length Extension FAX Profile (FAX) Basic Imaging Profile (BIP)2 Headset Profile (HSP) Hands Free Profile (HFP) Advanced Audio Distribution Profile (A2DP)

<sup>1.</sup> Wi-Fi 5 is designed to support gigabit data rate when transferring files between two devices connected to the same router. Requires a wireless router, sold separately, that supports 80MHz and higher channels. Wireless access point and internet service required and sold separately. Availability of public wireless access points limited. Wi-Fi 5 (802.11 ac) is backwards compatible with prior 802.11 specs.



<sup>2.</sup> Check latest software/driver release for updates on supported security features.

<sup>3.</sup> The FCC has declared as of September 1, 2014 products that utilize passive scanning on channel 12/13 and are capable of transmitting must fully comply with requirements of 15.247 or otherwise disable those channels.

<sup>4.</sup> Receiver sensitivity is measured at a packet error rate of 8% for 802.11b (CKK modulation) and a packet error rate of 10% for 802.11a/g (OFDM modulation).

Wireless LAN Standards	IEEE 802.11a
Wiletess EAN Standards	IEEE 802.11b
	IEEE 802.11g
	IEEE 802.11n
	IEEE 802.11ac
	IEEE 802.11ax
	IEEE 802.11d
	IEEE 802.11e
	IEEE 802.11h
	IEEE 802.11i
	IEEE 802.11k
	IEEE 802.11r
	IEEE 802.11v
Interoperability	Wi-Fi® certified modules
Frequency Band	802.11b/g/n/ax
	• 2.402 – 2.482 GHz
	802.11a/n/ac/ax
	• 4.9 – 4.95 GHz (Japan)
	• 5.15 – 5.25 GHz
	• 5.25 – 5.35 GHz
	• 5.47 – 5.725 GHz
	• 5.825 – 5.850 GHz
Data Rates	• 802.11b: 1, 2, 5.5, 11 Mbps
	• 802.11g: 6, 9, 12, 18, 24, 36, 48, 54 Mbps
	• 802.11a: 6, 9, 12, 18, 24, 36, 48, 54 Mbps
	• 802.11n: max 300Mbps
	• 802.11ac: max 866.7Mbps
	• 802.11ax: max 1201Mbps
Modulation	Direct Sequence Spread Spectrum
	BPSK, QPSK, CCK, 16-QAM, 64-QAM, 256-QAM, 1024QAM
Security <sup>2</sup>	• IEEE and Wi-Fi® certified 64 / 128 bit WEP encryption for a/b/g mode only
	AES-CCMP: 128 bit in hardware
	• 802.1x authentication
	• WPA, WPA2: 802.1x. WPA-PSK, WPA2-PSK, TKIP, and AES.
	WPA2 certification
	WPA3 certification
	• IEEE 802.11i
	• WAPI
Network Architecture	Ad-hoc (Peer to Peer)
Models	Infrastructure (Access Point Required)
Roaming	IEEE 802.11 compliant roaming between access points
Output Power³	• 802.11b: +18.5dBm minimum
	• 802.11g: +17.5dBm minimum
	• 802.11a: +18.5dBm minimum
	• 802.11n HT20(2.4GHz): +15.5dBm minimum
	• 802.11n HT40(2.4GHz): +14.5dBm minimum
	• 802.11n HT20(5GHz): +15.5dBm minimum
	• 802.11n HT40(5GHz): +14.5dBm minimum
	• 802.11ac VHT80(5GHz): +11.5dBm minimum



	• 802.11ax HE40(2.4GHz): +10dBm minimum • 802.11ax HE80(5GHz): +10dBm minimum
Power Consumption	• Transmit mode:2.5 W
rower consumption	• Receive mode:2 W
	• Idle mode (PSP): 180 mW (WLAN Associated)
	• Idle mode:50 mW (WLAN unassociated)
	Connected Standby/Modern Standby: 10mW     Radio disabled: 8 mW
Davies Management	
Power Management	ACPI and PCI Express compliant power management 802.11 compliant power saving mode
Receiver Sensitivity <sup>4</sup>	802.11b, 1Mbps: -93.5dBm maximum
<del></del>	802.11b, 11Mbps: -84dBm maximum
	802.11a/g, 6Mbps: -86dBm maximum
	802.11a/g, 54Mbps: -72dBm maximum 802.11n, MCS07: -67dBm maximum
	802.11n, MCS15: -64dBm maximum
	802.11ac, MCS0: -84dBm maximum
	802.11ac, MCS9: -59dBm maximum
	•802.11ax, MCS11(HE40): -57dBm maximum
Antenna type	•802.11ax, MCS11(HE80): -54dBm maximum  High efficiency antenna with spatial diversity, mounted in the display enclosure
Antenna type	night efficiency afferma with spatial diversity, mounted in the display efficiosure
	Two embedded dual band 2.4/5 GHz antennas are provided to the card to support WLAN
	MIMO communications and Bluetooth communications
Form Factor	PCI-Express M.2 MiniCard
Dimensions	1. Type 2230: 2.3 x 22.0 x 30.0 mm
	2. Type 1216: 1.67 x 12.0 x 16.0 mm
Weight	1. Type 2230: 2.8g 2. Type 126: 1.3g
Operating Voltage	3.3v +/- 9%
Operating Voltage	Operating: 14° to 158° F (–10° to 70° C)
Temperature	Operating: 14° to 158° F (–10° to 70° C)   Non-operating: –40° to 176° F (–40° to 80° C)
Humidity	Operating: 10% to 90% (non-condensing)
•	Non-operating: 5% to 95% (non-condensing)
Altitude	Operating: 0 to 10,000 ft (3,048 m)
	Non-operating: 0 to 50,000 ft (15,240 m)
LED Activity	LED Amber – Radio OFF;
	LED OFF – Radio ON
HP Integrated Module with Blu	etooth® 4.0/4.1/4.2/5.0/5.1/5.2/5.3 wireless card Technology
Bluetooth® Specification	4.0/4.1/4.2/5.0/5.1/5.2 /5.3 wireless card Compliant
Frequency Band	2402 to 2480 MHz
Number of Available Channels	Legacy: 0~79 (1 MHz/CH) BLE: 0~39 (2 MHz/CH)
Data Rates and Throughput	
Sata nates and Imougnput	Legacy: 3 Mbps data rate; throughput up to 2.17 Mbps BLE: 1 Mbps data rate; throughput up to 0.2 Mbps
	Legacy: Synchronous Connection Oriented links up to 3, 64 kbps, voice channels
	Legacy: Asynchronous Connection Less links 2178.1 kbps/177.1 kbps asymmetric (3-DH5) or
	864 kbps symmetric (3-EV5)



Transmit Power	The Bluetooth component shall operate as a Class II Bluetooth device with a maximum transmit power of + 4 dBm for BR and EDR.
Power Consumption	Peak (Tx): 330 mW Peak (Rx): 230 mW Selective Suspend: 17 mW
Electrical Interface	Microsoft Windows Bluetooth Software
Bluetooth® Software Supported Link Topology	Microsoft Windows ACPI, and USB Bus Support
Power Management	FCC (47 CFR) Part 15C, Section 15.247 & 15.249
Certifications	ETS 300 328, ETS 300 826 Low Voltage Directive IEC950 UL, CSA, and CE Mark Peak (Tx): 330 mW Peak (Rx): 230 mW Selective Suspend: 17 mW
Power Management Certifications	Microsoft Windows Bluetooth Software
Bluetooth® Profiles Supported	BT4.1-ESR 5/6/7 Compliance LE Link Layer Ping LE Dual Mode LE Link Layer LE Low Duty Cycle Directed Advertising LE L2CAP Connection Oriented Channels Train Nudging & Interlaced Scan BT4.2 ESR08 Compliance LE Secure Connection- Basic/Full LE Privacy 1.2 -Link Layer Privacy LE Privacy 1.2 -Extended Scanner Filter Policies LE Data Packet Length Extension FAX Profile (FAX) Basic Imaging Profile (BIP)2 Headset Profile (HSP) Hands Free Profile (HFP) Advanced Audio Distribution Profile (A2DP) BT5.1 ESR9/10 Compliance LE Advertisement Extensions Channel Selection Algo Limited High Duty Cycle Non-Connectable Advertising 2Mbps LE LE Long Range

<sup>1.</sup> Wi-Fi 6 is designed to support gigabit data rate when transferring files between two devices connected to the same router. Requires a wireless router, sold separately, that supports 80MHz and higher channels.



<sup>2.</sup> Check latest software/driver release for updates on supported security features.

<sup>3.</sup> The FCC has declared as of September 1, 2014 products that utilize passive scanning on channel 12/13 and are capable of transmitting must fully comply with requirements of 15.247 or otherwise disable those channels.

<sup>4.</sup> Receiver sensitivity is measured at a packet error rate of 8% for 802.11b (CKK modulation) and a packet error rate of 10% for 802.11a/g (OFDM modulation).

Wireless LAN Standards	IEEE 802.11a
	IEEE 802.11b
	IEEE 802.11g
	IEEE 802.11n
	IEEE 802.11ac
	IEEE 802.11ax
	IEEE 802.11d
	IEEE 802.11e
	IEEE 802.11h
	IEEE 802.11i
	IEEE 802.11k
	IEEE 802.11r
	IEEE 802.11v
nteroperability	Wi-Fi® certified
Frequency Band	802.11b/g/n/ax
	• 2.402 – 2.482 GHz
	802.11a/n/ac/ax
	• 4.9 – 4.95 GHz (Japan)
	• 5.15 – 5.25 GHz
	• 5.25 – 5.35 GHz
	• 5.47 – 5.725 GHz
	• 5.825 – 5.850 GHz
	• 5.955 – 6.415 GHz
	• 6.435 – 6.515 GHz
	• 6.535 – 6.875 GHz
	• 6.895 – 7.115 GHz
Data Rates	• 802.11b: 1, 2, 5.5, 11 Mbps
	• 802.11g: 6, 9, 12, 18, 24, 36, 48, 54 Mbps
	• 802.11a: 6, 9, 12, 18, 24, 36, 48, 54 Mbps
	• 802.11n: max 300Mbps
	• 802.11ac: 1733Mbps
	• 802.11ax: max 2.4Gbps
Modulation	Direct Sequence Spread Spectrum
	OFDM, BPSK, QPSK, CCK, 16-QAM, 64-QAM, 256-QAM
	, 1024QAM
Security <sup>2</sup>	• IEEE and Wi-Fi® compliant 64 / 128 bit WEP encryption for a/b/g mode only
Security	• AES-CCMP: 128 bit in hardware
	• 802.1x authentication
	WPA, WPA2: 802.1x. WPA-PSK, WPA2-PSK, TKIP, and AES.
	WPA2 certification
	WPA3 certification
	• IEEE 802.11i
	• WAPI
Network Architecture	Ad-hoc (Peer to Peer)
Models	
	Infrastructure (Access Point Required)
Roaming	IEEE 802.11 compliant roaming between access points
Output Power <sup>3</sup>	• 802.11b: +17dBm minimum
•	• 802.11g: +16dBm minimum
	• 802.11a: +17dBm minimum
	• 802.11n HT20(2.4GHz): +14dBm minimum



	• 802.11n HT40(2.4GHz): +13dBm minimum
	• 802.11n HT20(5GHz): +14dBm minimum
	• 802.11n HT40(5GHz): +13dBm minimum
	• 802.11ac VHT80(5GHz): +10dBm minimum
	• 802.11ac VHT160(5GHz): +10dBm minimum
	• 802.11ax HE40(2.4GHz): +12dBm minimum
	• 802.11ax HE80(5GHz): +10dBm minimum
	• 802.11ax HE160(5GHz): +10dBm minimum
Power Consumption	Transmit mode 2.0 W
	Receive mode 1.6 W
	Idle mode (PSP) 180 mW (WLAN Associated)
	Idle mode 50 mW (WLAN unassociated)
	Connected Standby 10mW
	Radio disabled 8 mW
Power Management	ACPI and PCI Express compliant power management
	802.11 compliant power saving mode
Receiver Sensitivity <sup>4</sup>	•802.11b, 1Mbps: -93.5dBm maximum
	•802.11b, 11Mbps: -84dBm maximum
	• 802.11a/g, 6Mbps: -86dBm maximum
	• 802.11a/g, 54Mbps: -72dBm maximum
	• 802.11n, MCS07: -67dBm maximum
	• 802.11n, MCS15: -64dBm maximum
	• 802.11ac, MCS0(VHT80): -84dBm maximum
	• 802.11ac, MCS9(VHT80): -59dBm maximum
	• 802.11ac, MCS9(VHT160): -58.5dBm maximum
	•802.11ax, MCS11(HE40): -57dBm maximum
	•802.11ax, MCS11(HE80): -54dBm maximum
	•802.11ax, MCS11(HE160): -53.5dBm maximum
Antenna type	High efficiency antenna with spatial diversity, mounted in the display enclosure
	Two embedded dual band 2.4/5/6 GHz antennas are provided to the card to support WLAN
	MIMO communications and Bluetooth communications
Form Factor	PCI-Express M.2 MiniCard
Dimensions	1. Type 2230: 2.3 x 22.0 x 30.0 mm
	2. Type 1216: 1.67 x 12.0 x 16.0 mm
Weight	1. Type 2230: 2.8g
	2. Type 1216: 1.3g
Operating Voltage	3.3v +/- 9%
Temperature	Operating: 14° to 158° F (–10° to 70° C)
	Non-operating: –40° to 176° F (–40° to 80° C)
Humidity	Operating: 10% to 90% (non-condensing)
	Non-operating: 5% to 95% (non-condensing)
Altitude	Operating: 0 to 10,000 ft (3,048 m)
	Non-operating: 0 to 50,000 ft (15,240 m)
LED Activity	
	LED Amber – Radio OFF; LED OFF – Radio ON
HP Integrated Module with Blue	
HP Integrated Module with Blue Bluetooth® Specification	LED Amber – Radio OFF; LED OFF – Radio ON
Bluetooth® Specification	LED Amber – Radio OFF; LED OFF – Radio ON tooth® 4.0/4.1/4.2/5.0/5.1/5.2/5.3 wireless card Technology
Bluetooth® Specification Frequency Band	LED Amber – Radio OFF; LED OFF – Radio ON  tooth® 4.0/4.1/4.2/5.0/5.1/5.2/5.3 wireless card Technology  4.0/4.1/4.2/5.0/5.1/5.2 5.3 wireless card Compliant  2402 to 2480 MHz
Bluetooth® Specification	LED Amber – Radio OFF; LED OFF – Radio ON  tooth® 4.0/4.1/4.2/5.0/5.1/5.2/5.3 wireless card Technology  4.0/4.1/4.2/5.0/5.1/5.2 5.3 wireless card Compliant  2402 to 2480 MHz  Legacy: 0~79 (1 MHz/CH)
Bluetooth® Specification Frequency Band Number of Available Channels	LED Amber – Radio OFF; LED OFF – Radio ON  tooth® 4.0/4.1/4.2/5.0/5.1/5.2/5.3 wireless card Technology  4.0/4.1/4.2/5.0/5.1/5.2 5.3 wireless card Compliant 2402 to 2480 MHz  Legacy: 0~79 (1 MHz/CH) BLE: 0~39 (2 MHz/CH)
Bluetooth® Specification Frequency Band	LED Amber – Radio OFF; LED OFF – Radio ON  tooth® 4.0/4.1/4.2/5.0/5.1/5.2/5.3 wireless card Technology  4.0/4.1/4.2/5.0/5.1/5.2 5.3 wireless card Compliant  2402 to 2480 MHz  Legacy: 0~79 (1 MHz/CH)



	Legacy: Synchronous Connection Oriented links up to 3, 64 kbps, voice channels Legacy: Asynchronous Connection Less links 2178.1 kbps/177.1 kbps asymmetric (3-DH5) or 864 kbps symmetric (3-EV5)
Transmit Power	The Bluetooth component shall operate as a Class II Bluetooth device with a maximum transmit power of + 9.5 dBm for BR and EDR.
Power Consumption	Peak (Tx): 330 mW
	Peak (Rx): 230 mW
	Selective Suspend: 17 mW
Bluetooth® Software Supported Link Topology	Microsoft Windows Bluetooth Software
Power Management	Microsoft Windows ACPI, and USB Bus Support
Certifications	FCC (47 CFR) Part 15C, Section 15.247 & 15.249
Power Management Certifications	ETS 300 328, ETS 300 826
	Low Voltage Directive IEC950
	UL, CSA, and CE Mark
Bluetooth® Profiles Supported	BT4.1-ESR 5/6/7 Compliance LE Link Layer Ping LE Dual Mode LE Link Layer LE Low Duty Cycle Directed Advertising LE L2CAP Connection Oriented Channels Train Nudging & Interlaced Scan BT4.2 ESR08 Compliance LE Secure Connection- Basic/Full LE Privacy 1.2 -Link Layer Privacy LE Privacy 1.2 -Extended Scanner Filter Policies LE Data Packet Length Extension FAX Profile (FAX) Basic Imaging Profile (BIP)2 Headset Profile (HSP) Hands Free Profile (HFP) Advanced Audio Distribution Profile (A2DP) BT5.2 ESR9/10 Compliance LE Advertisement Extensions Channel Selection Algo Limited High Duty Cycle Non-Connectable Advertising
	2Mbps LE LE Long Range

- 1. Wi-Fi 6E requires a Wi-Fi 6E router, sold separately, to function in the 6GHz band. Availability of public wireless access points limited. Wi-Fi 6E is backwards compatible with prior 802.11 specs. And available in countries where Wi-Fi 6E is supported. Wi-Fi 6E is designed to support gigabit data rate when transferring files between two devices connected to the same router. Requires a wireless router, sold separately, that supports 80MHz and higher channels.
- 2. Check latest software/driver release for updates on supported security features.
- 3. The FCC has declared as of September 1, 2014 products that utilize passive scanning on channel 12/13 and are capable of transmitting must fully comply with requirements of 15.247 or otherwise disable those channels.
- 4. Receiver sensitivity is measured at a packet error rate of 8% for 802.11b (CKK modulation) and a packet error rate of 10% for 802.11a/g (OFDM modulation).
- 5. Usage of the 6GHz band relies on Windows 11 Operating System support.



Intel® AX211 Wi-Fi 6E + Blud	etooth® 5.3 wireless card M.2 vPro® 160MHz CNVi WW WLAN¹
Wireless LAN Standards	IEEE 802.11a
	IEEE 802.11b
	IEEE 802.11g
	IEEE 802.11n
	IEEE 802.11ac
	IEEE 802.11ax
	IEEE 802.11d
	IEEE 802.11e
	IEEE 802.11h
	IEEE 802.11i
	IEEE 802.11k
	IEEE 802.11r
	IEEE 802.11v
Interoperability	Wi-Fi certified
Frequency Band	802.11b/g/n/ax
riequency band	• 2.402 – 2.482 GHz
	802.11a/n/ac/ax
	• 4.9 – 4.95 GHz (Japan)
	• 5.15 – 5.25 GHz
	• 5.25 – 5.35 GHz
	• 5.47 – 5.725 GHz
	• 5.825 – 5.850 GHz
	• 5.955 – 6.415 GHz
	• 6.435 – 6.515 GHz
	• 6.535 – 6.875 GHz
Data Datas	• 6.895 – 7.115 GHz
Data Rates	• 802.11b: 1, 2, 5.5, 11 Mbps
	• 802.11g: 6, 9, 12, 18, 24, 36, 48, 54 Mbps
	• 802.11a: 6, 9, 12, 18, 24, 36, 48, 54 Mbps
	• 802.11n: max 300Mbps
	• 802.11ac: 1733Mbps
An adalasta.	• 802.11ax: max 2.4Gbps
Modulation	Direct Sequence Spread Spectrum
	OFDM, BPSK, QPSK, CCK, 16-QAM, 64-QAM, 256-QAM
<u> </u>	, 1024QAM
Security <sup>2</sup>	• IEEE and WiFi compliant 64 / 128 bit WEP encryption for a/b/g mode only
	• AES-CCMP: 128 bit in hardware
	802.1x authentication     NAA MARK CONTRACTOR AND A SECULIAR CONT
	WPA, WPA2: 802.1x. WPA-PSK, WPA2-PSK, TKIP, and AES.
	WPA2 certification
	WPA3 certification
	• IEEE 802.11i
	• WAPI
Network Architecture	Ad-hoc (Peer to Peer)
Models	Infrastructure (Access Point Required)
Roaming	IEEE 802.11 compliant roaming between access points
Output Power <sup>3</sup>	• 802.11b: +17dBm minimum
	• 802.11g: +16dBm minimum
	• 802.11a: +17dBm minimum
	• 802.11n HT20(2.4GHz): +14dBm minimum
	• 802.11n HT40(2.4GHz): +13dBm minimum
	• 802.11n HT20(5GHz): +14dBm minimum
	• 802.11n HT40(5GHz): +13dBm minimum



	• 802.11ac VHT80(5GHz): +10dBm minimum
	• 802.11ac VHT160(5GHz): +10dBm minimum
	• 802.11ax HE40(2.4GHz): +12dBm minimum
	• 802.11ax HE80(5GHz): +10dBm minimum
	• 802.11ax HE160(5GHz): +10dBm minimum
Power Consumption	• Transmit mode 2.0 W
	• Receive mode 1.6 W
	• Idle mode (PSP) 180 mW (WLAN Associated)
	• Idle mode 50 mW (WLAN unassociated)
	• Connected Standby 10mW
Davies Management	• Radio disabled 8 mW
Power Management	ACPI and PCI Express compliant power management
Receiver Sensitivity <sup>4</sup>	802.11 compliant power saving mode  •802.11b, 1Mbps: -93.5dBm maximum
Receiver Sensitivity	•802.11b, 11Mbps: -84dBm maximum
	• 802.11a/g, 6Mbps: -84dBm maximum
	• 802.11a/g, 54Mbps: -72dBm maximum
	• 802.11n, MCS07: -67dBm maximum
	• 802.11n, MCS15: -64dBm maximum
	• 802.11ac, MCS0(VHT80): -84dBm maximum
	• 802.11ac, MCS9(VHT80): -59dBm maximum
	• 802.11ac, MCS9(VHT160): -58.5dBm maximum
	•802.11ax, MCS11(HE40): -57dBm maximum
	•802.11ax, MCS11(HE80): -54dBm maximum
	•802.11ax, MCS11(HE160): -53.5dBm maximum
Antenna type	High efficiency antenna with spatial diversity, mounted in the display enclosure
	Two embedded dual band 2.4/5/6 GHz antennas are provided to the card to support WLAN
	MIMO communications and Bluetooth communications
Form Factor	PCI-Express M.2 MiniCard
Dimensions	1. Type 2230: 2.3 x 22.0 x 30.0 mm
	2. Type 1216: 1.67 x 12.0 x 16.0 mm
Weight	1. Type 2230: 2.8g
	2. Type 1216: 1.3g
Operating Voltage	3.3v +/- 9%
Temperature	Operating: 14° to 158° F (–10° to 70° C)
	Non-operating: –40° to 176° F (–40° to 80° C)
Humidity	
•	Operating: 10% to 90% (non-condensing)
	Operating: 10% to 90% (non-condensing) Non-operating: 5% to 95% (non-condensing)
Altitude	Operating: 10% to 90% (non-condensing) Non-operating: 5% to 95% (non-condensing) Operating: 0 to 10,000 ft (3,048 m)
	Operating: 10% to 90% (non-condensing) Non-operating: 5% to 95% (non-condensing) Operating: 0 to 10,000 ft (3,048 m) Non-operating: 0 to 50,000 ft (15,240 m)
Altitude LED Activity	Operating: 10% to 90% (non-condensing) Non-operating: 5% to 95% (non-condensing) Operating: 0 to 10,000 ft (3,048 m)
LED Activity	Operating: 10% to 90% (non-condensing) Non-operating: 5% to 95% (non-condensing) Operating: 0 to 10,000 ft (3,048 m) Non-operating: 0 to 50,000 ft (15,240 m)
LED Activity HP Integrated Module with Blue	Operating: 10% to 90% (non-condensing) Non-operating: 5% to 95% (non-condensing) Operating: 0 to 10,000 ft (3,048 m) Non-operating: 0 to 50,000 ft (15,240 m) LED Amber – Radio OFF; LED OFF – Radio ON
LED Activity HP Integrated Module with Blue Bluetooth® Specification	Operating: 10% to 90% (non-condensing) Non-operating: 5% to 95% (non-condensing) Operating: 0 to 10,000 ft (3,048 m) Non-operating: 0 to 50,000 ft (15,240 m) LED Amber – Radio OFF; LED OFF – Radio ON etooth® 4.0/4.1/4.2/5.0/5.1/5.2 /5.3 wireless card Technology
LED Activity  HP Integrated Module with Blue  Bluetooth® Specification  Frequency Band	Operating: 10% to 90% (non-condensing) Non-operating: 5% to 95% (non-condensing) Operating: 0 to 10,000 ft (3,048 m) Non-operating: 0 to 50,000 ft (15,240 m) LED Amber – Radio OFF; LED OFF – Radio ON  etooth® 4.0/4.1/4.2/5.0/5.1/5.2 /5.3 wireless card Technology  4.0/4.1/4.2/5.0/5.1/5.2/5.3 wireless card Compliant
LED Activity HP Integrated Module with Blue Bluetooth° Specification Frequency Band Number of Available Channels	Operating: 10% to 90% (non-condensing) Non-operating: 5% to 95% (non-condensing) Operating: 0 to 10,000 ft (3,048 m) Non-operating: 0 to 50,000 ft (15,240 m) LED Amber – Radio OFF; LED OFF – Radio ON  etooth® 4.0/4.1/4.2/5.0/5.1/5.2 /5.3 wireless card Technology  4.0/4.1/4.2/5.0/5.1/5.2/5.3 wireless card Compliant 2402 to 2480 MHz Legacy: 0~79 (1 MHz/CH) BLE: 0~39 (2 MHz/CH)
LED Activity HP Integrated Module with Blue Bluetooth® Specification Frequency Band Number of Available Channels	Operating: 10% to 90% (non-condensing) Non-operating: 5% to 95% (non-condensing) Operating: 0 to 10,000 ft (3,048 m) Non-operating: 0 to 50,000 ft (15,240 m) LED Amber – Radio OFF; LED OFF – Radio ON  etooth® 4.0/4.1/4.2/5.0/5.1/5.2 /5.3 wireless card Technology  4.0/4.1/4.2/5.0/5.1/5.2/5.3 wireless card Compliant 2402 to 2480 MHz Legacy: 0~79 (1 MHz/CH)
LED Activity	Operating: 10% to 90% (non-condensing) Non-operating: 5% to 95% (non-condensing) Operating: 0 to 10,000 ft (3,048 m) Non-operating: 0 to 50,000 ft (15,240 m) LED Amber – Radio OFF; LED OFF – Radio ON  etooth® 4.0/4.1/4.2/5.0/5.1/5.2 /5.3 wireless card Technology  4.0/4.1/4.2/5.0/5.1/5.2/5.3 wireless card Compliant 2402 to 2480 MHz Legacy: 0~79 (1 MHz/CH) BLE: 0~39 (2 MHz/CH) Legacy: 3 Mbps data rate; throughput up to 2.17 Mbps
LED Activity HP Integrated Module with Blue Bluetooth® Specification Frequency Band Number of Available Channels	Operating: 10% to 90% (non-condensing) Non-operating: 5% to 95% (non-condensing) Operating: 0 to 10,000 ft (3,048 m) Non-operating: 0 to 50,000 ft (15,240 m) LED Amber – Radio OFF; LED OFF – Radio ON  etooth® 4.0/4.1/4.2/5.0/5.1/5.2 /5.3 wireless card Technology  4.0/4.1/4.2/5.0/5.1/5.2/5.3 wireless card Compliant 2402 to 2480 MHz Legacy: 0~79 (1 MHz/CH) BLE: 0~39 (2 MHz/CH) Legacy: 3 Mbps data rate; throughput up to 2.17 Mbps BLE: 1 Mbps data rate; throughput up to 0.2 Mbps



#### Technical Specifications – Networking

	The Bluetooth component shall operate as a Class II Bluetooth device with a maximum transmit power of + 9.5 dBm for BR and EDR.	
Power Consumption	Peak (Tx): 330 mW	
	Peak (Rx): 230 mW	
	Selective Suspend: 17 mW	
Bluetooth° Software Supported Link Topology	Microsoft Windows Bluetooth Software	
Power Management	Microsoft Windows ACPI, and USB Bus Support	
Certifications	FCC (47 CFR) Part 15C, Section 15.247 & 15.249	
Power Management Certifications	ETS 300 328, ETS 300 826	
	Low Voltage Directive IEC950	
	UL, CSA, and CE Mark	
Bluetooth® Profiles Supported	BT4.1-ESR 5/6/7 Compliance LE Link Layer Ping LE Dual Mode LE Link Layer LE Low Duty Cycle Directed Advertising LE L2CAP Connection Oriented Channels Train Nudging & Interlaced Scan BT4.2 ESR08 Compliance LE Secure Connection- Basic/Full LE Privacy 1.2 -Link Layer Privacy LE Privacy 1.2 -Extended Scanner Filter Policies LE Data Packet Length Extension FAX Profile (FAX) Basic Imaging Profile (BIP)2 Headset Profile (HSP) Hands Free Profile (HFP) Advanced Audio Distribution Profile (A2DP) BT5.2 ESR9/10 Compliance LE Advertisement Extensions Channel Selection Algo Limited High Duty Cycle Non-Connectable Advertising 2Mbps LE	

<sup>1.</sup> Wi-Fi 6E requires a Wi-Fi 6E router, sold separately, to function in the 6GHz band. Availability of public wireless access points limited. Wi-Fi 6E is backwards compatible with prior 802.11 specs. And available in countries where Wi-Fi 6E is supported. Wi-Fi 6E is designed to support gigabit data rate when transferring files between two devices connected to the same router. Requires a wireless router, sold separately, that supports 80MHz and higher channels.

- 2. Check latest software/driver release for updates on supported security features.
- 3. The FCC has declared as of September 1, 2014 products that utilize passive scanning on channel 12/13 and are capable of transmitting must fully comply with requirements of 15.247 or otherwise disable those channels.
- 4. Receiver sensitivity is measured at a packet error rate of 8% for 802.11b (CKK modulation) and a packet error rate of 10% for 802.11a/g (OFDM modulation).
- 5. Usage of the 6GHz band relies on Windows 11 Operating System support.



Technical Specifications – Input/Output Devices

#### I/O DEVICES

Physical Characteristics	Keys	104, 105, 106, 107, 109 layout (depending upon country)		
	Dimensions (L x W x H)	171.97 x 68.35 x 8.27 in (436.8± 1.5 x 137.6± 1.0 x 21.0± 1.0 cm)		
	Weight	1.32 lb (0.6± 0.08 kg)		
Electrical	Operating voltage	4.4-5.25VDC		
	Power consumption	50-mA maximum (with 5 VDC power supplied and three LEDs ON)/		
	System interface	USB or PS/2		
	ESD	Contact Discharge: 2, 4,6,8KV Air Discharge: 2, 4, 8,10,12.5KV		
	EMI – RFI	Conforms to FCC rules for a Class B computing device		
Mechanical	Keycaps	Low-profile design		
	Switch actuation	60±12.5g nominal peak force with tactile feedback		
	Switch life	10 million keystrokes (Life tester)		
	Switch type	Contamination-resistant switch membrane		
	Key-leveling mechanisms	For all double-wide and greater-length keys		
	Cable length	6 ft (1.8 m)		
Environmental	Acoustics	43-dBA maximum sound pressure level		
	Operating temperature	50° to 122° F (10° to 50° C)		
	Non-operating temperature	Minus 30 degress to 60 degress Celsius		
	Operating humidity	10% to 90% (non-condensing at ambient)		
	Non-operating humidity	20% to 80% (non-condensing at ambient)		
	Operating shock	40 g, six surfaces		
	Non-operating shock	80 g, six surfaces		
	Operating vibration	2-g peak acceleration		
	Non-operating vibration	4-g peak acceleration		
	Drop (out of box)	26 in (66 cm) on carpet, six-drop sequence		
	Drop (in box)	30 in (76.2 cm) on concrete, 16-drop sequence		
Approvals	UL, FCC, CE Mark, TUV GS, VCCI	UL, FCC, CE Mark, TUV GS, VCCI, BSMI, RCM, KCC		
Ergonomic compliance	ANSI HFS 100, ISO 9241-4, and TUVGS			



Physical Characteristics	Keys	104, 105, 107, 109 layout (depending upon country)		
	Dimensions (L x W x H)	17.34 x 5.68 x 0.78in (440.6 x 144.5 x 1.98 cm)		
	Weight	1.32 lb (598g)		
Electrical	Operating voltage	5 VDC, +/-5%		
	Power consumption	100mA (All LED on)		
	System interface	USB Type A plug connector		
	ESD	Contact Discharge: 8 KV Air Discharge: 12.5 KV		
	EMI - RFI	Conforms to FCC rules for a Class B computing device		
Mechanical	Keycaps	Low-profile design		
	Switch actuation	60±10g nominal peak force with tactile feedback		
	Switch life	10 million keystrokes (Life tester)		
	Switch type	Contamination-resistant switch membrane		
	Key-leveling mechanisms	For all double-wide and greater-length keys		
	Cable length	6 ft (1.8 m)		
Environmental	Acoustics	43-dBA maximum sound pressure level		
	Operating temperature	50° to 122° F (10° to 50° C)		
	Non-operating temperature	-22° to 140° F (-30° to 60° C)		
	Operating humidity	10% to 90% (non-condensing at ambient)		
	Non-operating humidity	20% to 80% (non-condensing at ambient)		
	Operating shock	40 g, six surfaces		
	Non-operating shock	80 g, six surfaces		
	Operating vibration	2-g peak acceleration		
	Non-operating vibration	4-g peak acceleration		
	Drop (out of box)	26 in (66 cm) on carpet, six-drop sequence		
	Drop (in box)	30 in (76.2 cm) on concrete, 16-drop sequence		
Approvals	CE Marking, TUV, EAC, FCC, cUL	us/CSAus, ICES, RCM, VCCI, KCC, BSMI		
		ISO 9241-4, TUVGS		



Physical Characteristics	Keys	104/105/107/109layout (depending upon country)	
	Dimensions (L x W x H)	436 x 138 x24.7 mm	
	Weight	471g	
Electrical	Operating voltage	5V +- 5%	
	Power consumption	50mA	
	System interface	USB Type A plug connector	
	ESD	Contact Discharge: 8 KV Air Discharge: 12.5 KV	
	EMI - RFI	Conforms to FCC rules for a Class B computing device	
Mechanical	Keycaps	Low-profile design	
	Switch actuation	55±10g nominal peak force with tactile feedback	
	Switch life	10 million keystrokes (Life tester)	
	Switch type	Contamination-resistant switch membrane	
	Key-leveling mechanisms	For all double-wide and greater-length keys	
	Cable length	1.8 m	
Environmental	Acoustics	43-dBA maximum sound pressure level	
	Operating temperature	50° to 122° F (10° to 50° C)	
	Non-operating temperature	-4° to 149° F (-20° to 65° C)	
	Operating humidity	10% to 95% (non-condensing at ambient)	
	Non-operating humidity	0% to 95% (non-condensing at ambient)	
	Operating shock	40 g, six surfaces	
	Non-operating shock	80 g, six surfaces	
	Operating vibration	2-g peak acceleration	
	Non-operating vibration	4-g peak acceleration	
	Drop (out of box)	26 in (66 cm) on carpet, six-drop sequence	
	Drop (in box)	30 in (76.2 cm) on concrete, 16-drop sequence	
Approvals	UL, cUL, FCC, CE, TUV GS, VCCI,	BSMI, RCM, KCC, USB-IF, WHQL, EN/IEC 60601-1	
Ergonomic compliance	ANSI HFS 100, ISO 9241-4, and TUVGS		



HP 655 wireless Keyboard	I		
Physical Characteristics	Keys	104, 105, 107,109 layouts	
	Dimensions (L x W x H)	16.86 x 4.55 x 0.71 in (428.22 x 115.47 x 18.06 mm)	
	Weight	0.96 lb (435g)	
Electrical	Operating voltage	3 VDC, +/-5%	
	Power consumption	20 mA Max (All LED on)	
	System interface	2.4GHz Wireless	
	ESD	Contact Discharge: 8 KV Air Discharge: 15 KV	
	EMI - RFI	Conforms to FCC rules for a Class B computing device	
Mechanical	Keycaps	Plunger, 2.0 mm key travel	
	Key actuation	60±10g nominal peak force with tactile feedback	
	Key life	10 million keystrokes (Life tester)	
	Key structure type	Rubber dome & Membrane	
	Key-leveling mechanisms	For all double-wide and greater-length keys	
Environmental	Operating temperature	50° to 122° F (10° to 50° C)	
	Non-operating temperature	-22° to 140° F (-30° to 60° C)	
	Operating humidity	10% to 90% (non-condensing at ambient)	
	Non-operating humidity	20% to 80% (non-condensing at ambient)	
	Operating shock	40 g, six surfaces	
	Non-operating shock	80 g, six surfaces	
	Operating vibration	2-g peak acceleration	
	Non-operating vibration	4-g peak acceleration	
	Drop (out of box)	26 in (66 cm) on carpet, six-drop sequence	
	Drop (in box)	30 in (76.2 cm) on concrete, 16-drop sequence	
Approvals		CB, CE, FCC, cULus, ICES, IC, I TRC, TRA, CASA, UA, EAC, CNC, ANATEL, NOM-NYCE SCT, IFETEL, MPTC, RCM, BIS, PosTel, VCCI, TELEC, KC, MCMC, IDA, BSMI, NCC, DWLF&M, TP-BY, MOC	
Ergonomic compliance	TUVGS		



Physical Characteristics	Keys	104, 105, 107	7.109 lavouts	
	Dimensions(L x W x H)		.66 in (426.2 x 110.9 x 16	5.7 mm)
	Weight	1.00 lb(452g)		
Electrical	Operating voltage	5 VDC, +/-5%		
	Power consumption	50 mA Max (A		
	System interface	USB Port	·	
	ESD	Contact Discharge: 8 KV Air Discharge: 15 KV (Class B)		
	EMI - RFI		ndard EN 55022: 2006+A Part 15 Class B	1: 2007, Class B.
Mechanical	Keycaps	2.0mm +/-0.2	2mm at 120gf Key travel	
Environmental	Operating temperature	10° C to 90° C		
	Non-operating temperature	-30° C to 95° (	C	
	Operating humidity	N/A		
	Non-operating humidity	10% to 90% (non-condensing at ambient)		
	Operating shock	N/A		
	Non-operating shock	Axis: X, Y, Z ax operation. Number of Pulse durat Velocity chair. ii. Trapezoida Operational Sample size: 9 Condition: Sar Orientation: A Top. Configuration Number of sh Minimum fair to find margir Velocity changes	mple power off. xis (all 6 faces) – sample r shocks: 1 shock/face. tion: < 3 ms ange: 50lps (inch-per-sec l Shock- Transportation E  5pcs. mple power off. All six faces: Front, Rear, L 1: As intended for shipmer ocks: 1 shock/face. ed acceleration: 30G's. Te	cond)- 65lps desired. Environment, Non- eft, Right, Bottom, and at
		Frequency (Hz)	Slope (dB/oct)	PSD (g²/Hz)
		5-350	0	0.0001
	Operating vibration	350-500	-6	-
		500	- (~0.21G <sub>nms</sub> )	0.00005
			Total Test time: 10 n	ninutes
	Non-operating vibration	Frequency (Hz)	Slope (dB/oct)	PSD (g²/Hz)



		350-500 500	-6 -	0.0039
	Drop (out of box)		et, six-drop sequence	0.0033
	Drop (in box)	10 times drop surface. Drop Height: 9	_	orner and 3 edges on rigid
Approvals	CB, CE, FCC, ICES, EAC, NO	CB, CE, FCC, ICES, EAC, NOM-NYCE SCT, RCM, BIS, VCCI, KC, BSMI		
Ergonomic compliance	TUVGS			

Physical Characteristics	Keys	Left/right key
	Dimensions(L x W x H)	4.09 x2.50 x 1.40 in (103.8x 63.4 x 35.5 mm)
	Weight	0.16 lb(72g)
Electrical	Operating voltage	5 VDC, +/-0.25V
	Power consumption	100 mA Max
	System interface	USB Port
	ESD	Contact Discharge: 8 KV Air Discharge: 15 KV (Class B)
	EMI - RFI	European Standard EN 55022: 2006+A1: 2007, Class B. FCC/CFR 47: Part 15 Class B
Mechanical	Keycaps	0.3mm key travel
	Key actuation	75±20g
	Key life	1million cycles
	Key structure type	Tact Switch
	Key-leveling mechanisms	N/A
Environmental	Operating temperature	10° to 90° C
	Non-operating temperature	-30° C to 95° C
	Operating humidity	N/A
	Non-operating humidity	10% to 90% (non-condensing at ambient)
	Operating shock	N/A



		Sample size: ! Condition: Sar Axis: X, Y, Z ax operation.	nock – End-Use Handling, l Spcs. mple power off. kis (all 6 faces) – sample n shocks: 1 shock/face.	
		ii. Trapezoida	cion: < 3 ms cange: 50lps (inch-per-seco l Shock- Transportation E	
	Non-operating shock	Operational		
		Sample size: 5		
			nple power off. Il six faces: Front, Rear, Lo	oft Pight Rottom and
		Top.	att six races. From, Rear, Li	ert, Right, Bottom, and
			: As intended for shipmen	t
		Number of sh	ocks: 1 shock/face.	
		Minimum faired acceleration: 30G's. Test also at 40 and 50G's		
		to find margin.		
		Velocity change: 266lps (inch-per-second) for product mass (m) 20 <m<40lb.< td=""></m<40lb.<>		
		Frequency		
		(Hz)	Slope (dB/oct)	PSD (g²/Hz)
		5-350	0	0.0001
	Operating vibration	350-500	-6	-
		500	-	0.00005
			(~0.21G <sub>nms</sub> )	
		Total Test time: 10 minutes		
		Frequency (Hz)	Slope (dB/oct)	PSD (g²/Hz)
		5.100	0	0.015
	Non-operating vibration	100-137	-6	-
		137-350	0	0.008
		350-500	-6	-
		500	-	0.0039
	Drop (out of box)	76cm on carpet, six-drop sequence		
	Drop (in box)	N/A		
Approvals	CB, CE, FCC, cULus, ICES, EAC, NO	OM-NYCE SCT, I	RCM, VCCI, KC, BSMI	
Ergonomic compliance	TUVGS			

HP 655 wireless Mouse			
Dimensions (H x L x W)	4.74 x 2.75 x 1.63 in (120.29 x 69.97 x41.39 mm)		
Weight	0.194lb (88g)		
Environmental	Operating temperature	50° to 122° F (10° to 50° C)	
	Non-operating temperature	-22° to 140° F (-30° to 60° C)	
	Operating humidity	10% to 90% (non-condensing at ambient)	
	Non-operating humidity	20% to 80% (non-condensing at ambient)	
	Operating shock	40 g, six surfaces	
	Non-operating shock	80 g, six surfaces	
	Operating vibration	2-g peak acceleration	
	Non-operating vibration	4-g peak acceleration	
Electrical	Operating voltage	3 VDC, +/-5%	
	Power consumption (typical)	10 mA Max	
	Resolution	1,200 DPI (Default)	
	Sensor	Pixart PAW3222DB-TJDS	
	Tracking speed	10G(max), 1G=9.8m/s2	
	Tracking acceleration	2.4GHz Wireless	
Mechanical	Color	Jack Black	
Regulatory approvals	Compliant	CB, CE, FCC, cULus, ICES, IC, TRC, TRA, ICASA, UA, EAC, CNC, ANATEL, NOM-NYCE SCT, IFETEL, MPTC, RCM, PosTel, VCCI, TELEC, KC, MCMC, IDA, BSMI, NCC, DWLF&M, TP-BY, MOC	
Ergonomic compliance	Compliant	TUVGS	



HP PS/2 Mouse			
Dimensions (H x L x W)	4.53 x 2.48 x1.46 in (115.2x 63 x37 mm)		
Weight	0.22lb (101.6g)		
Environmental	Operating temperature	41° to 122° F (5° to 50° C)	
	Non-operating temperature	(-4° to 140° F)(-20° to 60° C)	
	Operating humidity	10% to 85% (non-condensing at ambient)	
	Non-operating humidity	5% to 95% (non-condensing at ambient)	
	Operating shock	40 g, six surfaces	
	Non-operating shock	80 g, six surfaces	
	Operating vibration	2-g peak acceleration	
	Non-operating vibration	4-g peak acceleration	
Electrical	Tracking speed	30 inch/sec (max)	
	Tracking acceleration	8G(max), 1G=9.8m/s2	
	System interface	PS/2	
Mechanical	Switch actuation	60±15g nominal peak force with tactile feedback	
	Switch life	3 million keystrokes (Life tester)	
	Switch type	Contamination-resistant switch membrane	
	Key-leveling mechanisms	For all double-wide and greater-length keys	
	Cable length	6 ft (1.8 m)	
	Color	Jack Black	
Regulatory approvals	Compliant	UL, FCC, CE Mark, TUV GS, VCCI, BSMI, RCM, KCC	



Dimensions (H × L × W)	112 x 63 x 36.2 mm (L x W x H)		
Weight	85 g		
Environmental	Operating temperature	50° to 122° F (10° to 50° C)	
	Non-operating temperature	-22° to 140° F (-30° to 60° C)	
	Operating humidity	10% to 90% (non-condensing at ambient)	
	Non-operating humidity	20% to 80% (non-condensing at ambient)	
	Operating shock	40 g, six surfaces	
	Non-operating shock	80 g, six surfaces	
	Operating vibration	2-g peak acceleration	
	Non-operating vibration	4-g peak acceleration	
Electrical	Operating voltage	5 VDC, +/-5%	
	Power consumption (typical)	100mA	
	Resolution	1,200 DPI	
	Sensor	Optical/ Laser USB mouse sensor	
	Tracking speed	30 inch/sec (max)	
	Tracking acceleration	8G(max), 1G=9.8m/s2	
Mechanical	Connector	USB	
	Cable length	6 ft (1.8 m)	
	Color	Jack Black	
Regulatory approvals	Compliant	UL, FCC, CE Mark, TUV GS, VCCI, BSMI, RCM, KCC, EAC	



Technical Specifications – Audio/Multimedia

#### **AUDIO/MULTIMEDIA**

#### HP Pro Mini 400 G9 Desktop PC

**Type** Integrated

HD Stereo Codec Realtek ALC3252

**Audio I/O Ports** Front: Headset connector supports a CTIA and OMTP headset and is retaskable as a Line-in, Line-

out, Microphone-in or Headphone-out port

Internal Speaker Amplifier 2W class D mono amplifier for the internal speaker only. External speakers must be powered

Multi-streaming Capable Playback multi-streaming can be enabled in the audio control panel to allow independent audio

Playback multi-streaming can be enabled in the audio control panel to allow independent audio streams to be sent to/from the front jacks or integrated speaker.

**Sampling** Supports resolutions from 16 to 24-bit; 44.1 kHz

to 192 kHz for DAC and ADC

Wavetable Syntheses Yes - Uses OS soft wavetable

Analog Audio Yes

# of Channels on Line-Out Stereo (Left & Right channels)

**Internal Speaker** Yes

#### HP Pro SFF 400 G9 Desktop PC

**Type** Integrated

**HD Stereo Codec** Realtek ALC3252

**Audio I/O Ports** Front: Headset connector supports a CTIA and OMTP headset and is retaskable as a Line-in, Line-

out, Microphone-in or Headphone-out port

Rear: Audio line-in/line-out jack connector\*, 3.5mm and support stereo output and retasking

Internal Speaker Amplifier 2W class D mono amplifier for the internal speaker only. External speakers must be powered

Multi-streaming Capable Playback multi-streaming can be enabled in the audio control panel to allow independent audio

streams to be sent to/from the front and rear jacks or integrated speaker.

Sampling Supports resolutions from 16 to 24-bit; 44.1 kHz to 192 kHz for DAC and ADC

Wavetable Syntheses Yes - Uses OS soft wavetable

Analog Audio Yes

# of Channels on Line-Out Stereo (Left & Right channels)

Internal Speaker Yes

\*NOTE: System default is line-out. Line-in / Line-out can be adjusted through the audio setting



Technical Specifications – Audio/Multimedia

#### HP Pro Tower 400/480 G9 PCI Desktop PC

**Type** Integrated

**HD Stereo Codec** Realtek ALC3252

**Audio I/O Ports** Front: Headset connector supports a CTIA and OMTP headset and is retaskable as a Line-in, Line-

out, Microphone-in or Headphone-out port

Rear: Audio line-in/line-out jack connector\*, 3.5mm and support stereo output and retasking

Internal Speaker Amplifier Multi-streaming Capable

2W class D mono amplifier for the internal speaker only. External speakers must be powered Playback multi-streaming can be enabled in the audio control panel to allow independent audio

streams to be sent to/from the front and rear jacks or integrated speaker.

Sampling Supports resolutions from 16 to 24-bit; 44.1 kHz to 192 kHz for DAC and ADC

Wavetable Syntheses Yes - Uses OS soft wavetable

Analog Audio Yes

# of Channels on Line-Out Stereo (Left & Right channels)

**Internal Speaker** Yes

\*NOTE: System default is line-out. Line-in / Line-out can be adjusted through the audio setting

#### HP ProOne 440 G9 24 All-in-One PC

**Type** Integrated

**HD Stereo Codec** Realtek ALC3252

**Audio I/O Ports** Side 3.5mm headset connector supports an OMTP or CTIA style headset and is re-taskable as a

Line-in, Line-out, Microphone-in or Headphone-out port

**Internal Speaker Amplifier** 2W per channel class D stereo amplifier for the internal speakers only

Multi-streaming Capable Playback multi-streaming allows independent audio streams to be sent to/from the side jack and

integrated speakers.

Supports resolutions from 16 to 24-bit; 44.1 kHz to 192 kHz for DAC and ADC

**Wavetable Syntheses** Yes – Uses OS Soft Wavetable

Analog Audio Yes

# of Channels on Line-Out Stereo (Left & Right channels)

Internal Speaker Yes - Stereo

#### INTEGRATED WEBCAM AND MICROPHONE

Optional integrated 5 MP RGB webcam & microphone; maximum resolution of 2592 x 1944

Optional integrated 5 MP RGB webcam with IR sensor & microphone; maximum resolution of 2592 x 1944



Technical Specifications – Power

#### **POWER**

	<u>Mini</u>	<u>SFF</u>	<u>TWR</u>	<u>AiO</u>
External Power Supplies <sup>1</sup>	90W EPS, active PFC, 88% average efficiency at 115V & 89% at 230Vac	N/A	N/A	120W EPS, active PFC, 88% average efficiency at 115V & 89% at 230Vac 150W EPS, active PFC, 88% efficiency in 115Vac / 89% efficiency in 230Vac 180W EPS, active PFC, 88% average efficiency at 115V & 89% at 230Vac 230W EPS, active PFC, 89% average efficiency at 115V / 230Vac 280W EPS, active PFC, 89% average efficiency at 115V / 230Vac
80 PLUS Gold	N/A	180W active PFC / 80 PLUS Gold 87/90/87% efficient at 20/50/100% load (115V) 90/92/89% efficient at 20/50/100% load (230V)	180W active PFC / 80 PLUS Gold 87/90/87% efficient at 20/50/100% load (115V) 90/92/89% efficient at 20/50/100% load (230V)	N/A
80 PLUS Platinum	N/A	240W active PFC / 80 PLUS Platinum 90/92/89% efficient at 20/50/100% load (115V) 91/93/90% efficient at 20/50/100% load (230V)	260W active PFC / 80 PLUS Platinum 400Wactive PFC / 80 PLUS Platinum 90/92/89% efficient at 20/50/100% load (115V) 91/93/90% efficient at 20/50/100% load (230V)	N/A
Operating Voltage Range	90Vac~264Vac	90Vac~264Vac	90Vac~264Vac	90Vac~264Vac
Rated Voltage Range	100Vac~240Vac	100Vac~240Vac	100Vac~240Vac	100Vac~240Vac
Rated Line Frequency	50HZ~60HZ	50HZ~60HZ	50HZ~60HZ	50HZ~60HZ
Operating Line Frequency	47HZ~63HZ	47HZ~63HZ	47HZ~63HZ	47HZ~63HZ
Rated Input Current with Energy Efficient* Power Supply	90W≦1.7A	180W Gold $\leq$ 2.3A 240W Platinum $\leq$ 2.9A	180W≦2.3A 260W≦3.1A 400W≦5.2A	120W≦1.7A 150W≦2.5A 180W≦2.5A 230W≦3.5A
DC Output	+19.5V	+12V	+12V	+19.5V



Technical Specifications – Power

Current Leakage (NFPA 99: 2012)	patient care facility or that contact patients in normal use. Per section 10.3.5.1. Less than 100 microamps of leakage current at 264 Vac with the ground wire intact with normal polarity, as required for Non-patient Electrical Appliances and Equipment used in a	microamps of leakage current at 264 Vac with the ground wire disconnected, as required for Nonpatient Electrical Appliances and Equipment used in a patient care facility or that contact patients in normal use. Per section 10.3.5.1. Less than 100 microamps of leakage current at 264 Vac with the ground wire intact with normal polarity, as required for Nonpatient Electrical Appliances and Equipment used in a	Less than 500 microamps of leakage current at 264 Vac with the ground wire disconnected, as required for Non- patient Electrical Appliances and Equipment used in a patient care facility or that contact patients in normal use. Per section 10.3.5.1. Less than 100 microamps of leakage current at 264 Vac with the ground wire intact with normal polarity, as required for Non- patient Electrical Appliances and Equipment used in a	Less than 500 microamps of leakage current at 264 Vac with the ground wire disconnected, as required for Non- patient Electrical Appliances and Equipment used in a patient care facility or that contact patients in normal use. Per section 10.3.5.1. Less than 100 microamps of leakage current at 264 Vac with the ground wire intact with normal polarity, as required for Non- patient Electrical Appliances and Equipment used in a
	patient care facility or that contact patients in	patient care facility or that contact patients in	patient care facility or that contact patients in	patient care facility or that contact patients in
	normal use. Per section 10.3.5.1.	normal use. Per section 10.3.5.1.	normal use. Per section 10.3.5.1.	normal use. Per section 10.3.5.1.
Power Supply Fan	N/A	50mm variable speed	70mm variable speed	N/A
Power cord length*	6.0 ft. (1.83 m)	6.0 ft. (1.83 m)	6.0 ft. (1.83 m)	6.0 ft. (1.83 m)
Dimensions	90W: 126 x 50 x 30 mm	200 x 85 x 53 mm	165 x 95 x 73 mm	120W: 138mm x 68.5mm x 25.4mm 150W: 148 x 75.5 x 25.4mm 180W: 165.5mm x 79mm x 25.4mm 230W: 180mm x 88mm x 25.4mm

<sup>1.</sup> External power supplies, power cords, cables and peripherals are not low halogen. Service parts obtained after purchase may not be low halogen.



<sup>\*</sup>NOTE: 2m for India

Technical Specifications – Power

The power supply shall comply with harmonic input current requirements as detailed in EN61000-3-2 and JEIDA MITI standards. The harmonic input current requirements must be met under the following operating conditions:

Load Requirements: 50% and 100%

Input Voltage: 230Vac/50Hz.

For active power factor correction the power factor at 50% &100% loads shall be greater than 0.9 over the entire nominal input voltage range (100-127VAC and 200-240VAC).

Condition	Standard Efficiency	82/85/82%	85/88/85%	87/90/87%	90/92/89%	Input Voltage	
10% of Rated Load	-	75%	81%	84%	86%	115Vac/60HZ	
20% of Rated Load	-	82%	85%	87%	90%	115Vac/60HZ	
50% of Rated Load	-	85%	88%	90%	92%	1151/20/5017	
50% of Rateu Load	PF>0.9	PF>0.9	PF>0.9	PF>0.9	PF>0.95	115Vac/60HZ	
	PF>0.9	PF>0.9	PF>0.9	PF>0.9	PF>0.9	230Vac/50HZ	
100% of Rated	70%	82%	85%	87%	89%	115Vac/60HZ	
Load	PF>0.9	PF>0.9	PF>0.9	PF>0.9	PF>0.9	230Vac/50HZ	



Technical Specifications – Weights and Dimensions

#### **WEIGHTS & DIMENSIONS<sup>1</sup>**

	<u>DM</u>	<u>SFF</u>
Chassis (W x D x H)	6.97 x 6.89 x 1.35 in 177 x 175 x 34.2 mm	10.63 x 12.12 x 3.74 in 270 x 308 x 95 mm
System Volume	64 cu in 1.05 L	481.85 cu in 7.9 L
System Weight <sup>1</sup>	2.74 lb 1.25 kg	9.59 lb 4.35 kg
Max Supported Weight (desktop orientation)	N/A	9.55 lb 4.38 kg
Packaging Dimension (WxDxH)	19.57 x 5.04 x 8.78 in (497 x 128 x 223 mm)	15.52 x 19.65 x 8.07 in (394 x 499 x 205 mm)
	<b>MPP*</b> : 19.61 x 9.25 x 5.20 in (498 x 235 x 132 mm)	<b>MPP*</b> : 15.52 x 19.65 x 8.07 in (394 x 499 x 205 mm)
Shipping Weight	6.52 lb (2.97 kg)	15.31 lb (6.95 kg)
	<b>MPP*</b> : 7.50 lb (3.40 kg)	<b>MPP*</b> : 15.97 lb (7.25 kg)
Palletization Profile (Fabricated EPE)	18-units per layer 5 or 6 layers max depending on details of air freight 90 or 108 units per pallet depending on details of air freight 45.354 x 39.13 x 57.80 in, 1152 x 994 x 1468 mm (including pallet)	1200 x 1000 x 2412 mm
Palletization Profile** (Molded Pulp)	10-units per layer 10 to 19 layers max depending on details of freight 100 or 190 units per pallet depending on details of freight 46.26 x 39.21 x 103.74 in, 1175 x 996 x 2635 mm (including pallet)	6-units per layer 11 layer max 66 per pallet 47.24 x 39.37 x 94.63 in, 1200 x 1000 x 2412 mm (including pallet)

<sup>1.</sup> Packaging material used will vary by country

<sup>2.</sup> Configured with 1 HDD & 1 ODD; DM configured with 1 HDD only

<sup>\*</sup>NOTE: "Molded pulp paper" cushion.

<sup>\*\*</sup>NOTE: The palletization is for single pack

Technical Specifications – Weights and Dimensions

**Chassis (W x D x H)** 6.1 x 12.13 x 13.27 in

155x 308 x 337 mm

**System Volume** 981.9 cu in

16.1 L

System Weight<sup>1</sup> 11.7 lb 5.31 kg

11 2 lh

Max Supported Weight11.2 lb(desktop orientation)5.08 kg

 Packaging Dimension
 15.75 x 19.65 x 11.30 in

 (W x D x H)
 (400 x 499 x 287 mm)

**MPP**: 15.75 x 19.65 x 11.30 in (400 x 499 x 287 mm)

**Shipping Weight** 17.69 lb (8.03 kg)

MPP: 18.5 lb (8.4 kg)

Palletization Profile (Fabricated EPE) 6-units per layer

8 layer max 48 per pallet

47.24 x 39.37 x 95.12 in, 1200 x 1000 x

2416 mm (including pallet)

Palletization Profile (Molded Pulp) 6-units per layer

8 layer max 48 per pallet

47.24 x 39.37 x 95.12 in, 1200 x 1000 x

2416 mm (including pallet)

1. Packaging material used will vary by country

2. Configured with 1 HDD & 1 ODD; DM configured with 1 HDD only



Technical Specifications – Weights and Dimensions

#### **ALL-IN-ONE DIMENSIONS<sup>1</sup>**

		Withou (VESA Cov	t Stand ver Plate)	Cantilever Stand (Fixed Height Tilt Stand)		Adjustable	Height Stand
		cm/kg	inch/lb	cm/kg	inch/lb	cm/kg	inch/lb
	Width	53.93 cm	21.23 in	53.93 cm	21.23 in	53.93 cm	21.23 in
	Length/Depth	8.96 cm	3.53 in	18.70 cm	7.36 in	22.5 cm	8.85 in
Product	Height	35.36 cm	13.92 in	40.28 cm	15.85 in	37.94 ~ 50.94 cm	14.93 ~ 20.05 in
	Weight	6.93 kg	15.28 lb	7.315 kg	16.12 lb	7.775kg	17.57 lb
	Width	66.0 cm	25.98 in	66.0 cm	25.98 in	66.0 cm	25.98 in
Package	Length/Depth	19.5 cm	7.67 in	19.5 cm	7.67 in	19.5 cm	7.67 in
гаскауе	Height	46.2 cm	18.19 in	46.2 cm	18.19 in	46.2 cm	18.19 in
	Weight	10.87 kg	23.96 lb	11.59 kg	25.55 lb	12.12 kg	26.72 lb
	Width	120.0 cm	47.24 in	120.0 cm	47.24 in	120.0 cm	47.24 in
	Length/Depth	100.0 cm	39.37 in	100.0 cm	39.37 in	100.0 cm	39.37 in
<b>Palletization</b>	Height	198.8 cm	78.27 in	198.8 cm	78.27 in	198.8 cm	78.27 in
for Sea/Rail	Weight	319.36 kg	704.06 lb	324.52 kg	715.44 kg	354.36 kg	718.22 lb
	Qty / Layer	7	,	-	7		7
	Layers	4	ļ	4	4		4
Qty / Pallet via	Sea/Rail	2	8	2	18	i	28
Qty / Pallet via	Air	2	1	2	:1	2	21

<sup>1.</sup> Packaging material used will vary by country.

<sup>2.</sup> Configured with 1 HDD & 1 ODD.

<sup>3.</sup> Package weight is based on EPE package.

<sup>4.</sup> Actual system weight will depend on the system configuration.

Miscellaneous Features

#### **MISCELLANEOUS FEATURES**

#### **Management Features**

- Advanced Configuration and Power Management Interface (ACPI). Allows the system to wake from a low power mode.
   Controls system power consumption, making it possible to place individual cards and peripherals in a low-power or powered-off state without affecting other elements of the system.
- Intel® Wired for Management support; industry wide initiative to make Intel® architecture based PCs, servers and mobile computers more inherently manageable out-of-the-box and over the network
- Dual State Power Button; acts as both an on/off button and a suspend-to-sleep button

#### Serviceability Features

- Dual colored power LED on front of computer to indicate either normal or fault condition
- Diagnostic LED Explanation Table:
  - Power LED will blink red 2 to 5 times, then blink white 2 or more times, then repeat (with beep tones for each blink initially):
    - 2 red + 2 white User must provide file for BIOS recovery (USB storage typically)
    - 2 red + 3 white User must enter a key sequence to proceed with recovery by policy
    - 2 red + 4 white BIOS recovery is in progress
    - 3 red + 2 white Memory could not be initialized
    - 3 red + 3 white Graphics adaptor could not be found
    - 3 red + 4 white Power supply failure / not connected
    - 3 red + 5 white Processor not installed
    - 3 red + 6 white Current processor does not support an enabled feature
    - 4 red + 2 white Processor has exceeded its temperature threshold / system thermal shutdown
    - 4 red + 3 white System internal temperature has exceeded its threshold
    - 5 red + 2 white System controller firmware is not valid
    - 5 red + 3 white System controller detected BIOS is not executing
    - 5 red + 4 white BIOS could not complete initialization / mainboard failure
    - 5 red + 5 white System controller rebooted the system after a health or recovery timer triggered
- HP PC Hardware Diagnostics UEFI:
  - This utility enables hardware level testing outside the operating system on many components. The diagnostics can be invoked by pressing F2 at POST, and is available as a download from HP Support
- System/Emergency ROM
- Flash ROM
- CMOS Battery Holder for easy replacement
- Flash Recovery with Video Configuration Record Software
- 1 Aux Power LED on System PCA
- Processor ZIF Socket for easy Upgrade
- Over-Temp Warning on Screen (Requires IM Agents)
- DIMM Connectors for easy Upgrade
- Clear CMOS Button
- NIC LEDs (integrated) (Green & Amber)
- Dual Color Power and HD LED To Indicate Normal Operations and Fault Conditions
- Color coordinated cables and connectors
- Tool-less Hood Removal
- Front power switch
- System memory can be upgraded without removing the system board or any internal components
- Tool-less Hard Drive, memory & optical drive Removal (For MT, SFF, and DM only)
- Green Pull Tabs, and Quick Release Latches for easy Identification



Miscellaneous Features

Additional Features	Description
Product Orientation	Microtower (MT) can be oriented in a tower (vertical) orientation.  Small Form Factor (SFF) can be oriented as either a desktop (horizontal) or a tower (vertical) with optional vertical stand.  Desktop Mini (DM) can be oriented as either a desktop (horizontal) or a tower (vertical) with optional vertical stand.
Boot Sectors Protection	MBR and GPT sectors of the hard drive are critical to booting the operating system. By saving the MBR or GPT data (depending on the how the OS was installed), the BIOS will be able to monitor for changes and allow the user to override them with the backup copy at boot-up.
Drive Protection System	DPS Access through F10 Setup during Boot
	A diagnostic hard drive self- test. It scans critical physical components and every sector of the hard drive for physical faults and then reports any faults to the user
	Running independently of the operating system, it can be accessed through a Windows-based diagnostics utility or through the computer's setup procedure. It produces an evaluation on whether the hard drive is the source of the problem and needs to be replaced
	The system expands on the Self-Monitoring, Analysis, and Reporting Technology (SMART), a continuously running systems diagnostic that alerts the user to certain types of failures
SMART Technology (Self-Monitoring, Analysis and Reporting Technology)	Allows hard drives to monitor their own health and to raise flags if imminent failures were predicted
SMART I - Drive Failure Prediction	Predicts failures before they occur. Tracks fault prediction and failure indication parameters such as re-allocated sector count, spin retry count, calibration retry count
SMART II - Off-Line Data Collection	By avoiding actual hard drive failures, SMART hard drives act as "insurance" against unplanned user downtime and potential data loss from hard drive failure
SMART III - Off-Line Read Scanning with Defect Reallocation	IOEDC: I/O Error Detection Circuitry
SMART IV - End-to-End CRC for hard drives	Detects errors in Read/Write buffers on HDD cache RAM



After Market Options

#### **AFTER MARKET OPTIONS**

Graphics Solutions	<u>Mini</u>	<u>SFF</u>	<u>TWR</u>	<u>AiO</u>	<u>Part Number</u>
NVIDIA T400 4GB GDDR6 3mDP		X	X		<u>5Z7E0AA</u>
AMD Radeon RX 6300 2GB GDDR6 DP+HDMI FH			X		7Y6P7AA
AMD Radeon RX 6300 2GB GDDR6 DP+HDMI LP		X			803S9AA
Intel Arc A380 6GB GDDR6 FH PCIe x16 3DP+HDMI			X		9Q6G0AA
HP DisplayPort™ To HDMI True 4k Adapter	Х	X	X	Х	2JA63AA
HP HDMI Standard Cable Kit	Х	X	X	Х	T6F94AA
HP DisplayPort™ Cable Kit	Х	X	X	Х	VN567AA
HP DisplayPort™ To VGA Adapter	Х	Х	X	Х	AS615AA
HP DisplayPort™ To DVI-D Adapter	X	X	X	Х	FH973AA

Desktop Mini Accessories	<u>Mini</u>	<u>SFF</u>	TWR	<u>AiO</u>	Part Number
HP Desktop Mini 2.5" SATA Drive Bay kit v2	X				13L70AA
HP Desktop Mini LockBox V2	Х				3EJ57AA
HP Desktop Mini DVD-Writer ODD Expansion Module	Х				K9Q83AA
HP Desktop Mini v4+ VESA Sleeve	X				99T54AA
HP Desktop Mini v4+ VESA Sleeve with Power Supply Holder	Х				99T55AA
HP B250 PC Mounting Bracket	X				8RA46AA
HP B200 PC Mounting Bracket	Х				762T5AA
HP B300 PC Mounting Bracket	X				2DW53AA
HP B300 PC Mounting Bracket with Power Supply Holder	Х				7DB37AA
HP Desktop Mini Vertical Chassis Stand	X				G1K23AA
B550 PC Mounting Bracket	X				16U00AA
HP B560 PC Mounting Bracket	Х				763U8AA
HP Quick Release Bracket 2	X				6KD15AA

Data Storage Drives	<u>Mini</u>	<u>SFF</u>	<u>TWR</u>	<u>AiO</u>	<u>Part Number</u>
HP PCIe Gen 4 NVME TLC M.2 512GB SSD	Х	X	X	Х	406L8AA
HP PCIe Gen 4 NVME TLC M.2 1TB SSD	Х	X	X	X	406L7AA
HP 1TB 7200rpm SATA 6Gb/s 3.5" Hard Drive		X	X		QK555AA



After Market Options

Input Devices	<u>Mini</u>	<u>SFF</u>	<u>TWR</u>	<u>AiO</u>	<u>Part Number</u>
HP Wired Desktop 320K Keyboard	Х	X	X	Х	9SR37AA
HP USB Business Slim CCID SmartCard Keyboard	Х	X	X	Х	Z9H48AA
HP Wired Desktop 320MK Mouse and Keyboard	Х	X	X	Х	9SR36AA
HP Wired Desktop 320M Mouse	Х	X	X	X	9VA80AA
HP 655 Wireless Keyboard and Mouse Combo	Х	X	X	Х	4R009AA
HP 455 Programmable Wireless Keyboard	Х	X	X	Х	4R177AA
HP 125 Wired Keyboard	Х	X	X	Х	266C9AA
HP 125 Wired Mouse	Х	X	X	X	265A9AA
HP 128 Laser Wired Mouse	Х	X	X	Х	265D9AA
HP 225 Wired Mouse and Keyboard Combo	Х	X	X	X	286J4AA
HP 225 Antimicrobial Wired Mouse and Keyboard Combo (China Only)	х	Х	х	X	286K3AA

System Memory	<u>Mini</u>	<u>SFF</u>	<u>TWR</u>	<u>AiO</u>	<u>Part Number</u>
HP 4GB DDR4-3200 UDIMM		Х	X		13L78AA
HP 8GB DDR4-3200 UDIMM		Х	X		13L76AA
HP 16GB DDR4-3200 UDIMM		Х	X		13L74AA
HP 32GB DDR4-3200 UDIMM		Х	X		13L72AA
HP 4GB DDR4-3200 SODIMM	Х			Х	13L79AA
HP 8GB DDR4-3200 SODIMM	Х			Х	13L77AA
HP 16GB DDR4-3200 SODIMM	Х			Х	13L75AA
HP 32GB DDR4-3200 SODIMM	Х			Х	13L73AA
HP 8GB DDR5-4800 UDIMM		Х	X		4M9X9AA
HP 16GB DDR5-4800 UDIMM		Х	Х		4M9Y0AA
HP 32GB DDR5-4800 UDIMM		Х	X		4M9Y2AA
HP 8GB DDR5-4800 SODIMM	Х			Х	4M9Y4AA
HP 16GB DDR5-4800 SODIMM	Х			Х	4M9Y5AA
HP 32GB DDR5-4800 SODIMM	Х			Х	4M9Y7AA
HP 8GB DDR5-5600 SODIMM	Х			Х	79U70AA
HP 16GB DDR5-5600 SODIMM	Х			Х	79U71AA
HP 32GB DDR5-5600 SODIMM	X			Х	79U72AA

Multimedia Devices	<u>Mini</u>	<u>SFF</u>	<u>TWR</u>	<u>AiO</u>	<u>Part Number</u>
HP S101 Speaker Bar		X	X		5UU40AA
HP Z G3 Conferencing Speaker Bar	Х	X	Х		32C42AA
HP Stereo 3.5mm Headset G2	X	X	X		428K7AA
HP Stereo USB Headset G2		X	X		428K6AA



After Market Options

Communication Devices	<u>Mini</u>	<u>SFF</u>	<u>TWR</u>	<u>AiO</u>	<u>Part Number</u>
Intel® Ethernet I225-T1 GbE NIC		Х	X		406L9AA
Intel® Ethernet I226-T1 2.5GbE NIC		Х	X		9P1U8AA

Security Devices	<u>Mini</u>	<u>SFF</u>	<u>TWR</u>	<u>AiO</u>	<u>Part Number</u>
HP Business PC Security Lock v3 Kit		X	Х		3XJ17AA
HP Keyed Cable Lock 10mm	Х	Х	X	X	T1A62AA

Stands and Mounting Accessories Min		<u>SFF</u>	<u>TWR</u>	<u>AiO</u>	<u>Part Number</u>
HP B250 PC Mounting Bracket	Х				8RA46AA
HP B300 PC Mounting Bracket	Х				2DW53AA
HP B550 PC Mounting Bracket	Х				16U00AA
HP Quick Release Bracket 2	Х			X	6KD15AA
HP ProOne G9 VESA Plate with Power Supply Holder				X	56P78AA

I/O Devices	<u>Mini</u>	<u>SFF</u>	<u>TWR</u>	<u>AiO</u>	<u>Part Number</u>
HP DisplayPort Port Flex IO v2	X	X	X		13L54AA
800 G9 SATA Power Cable Non RF		Х			8H5A4AA
400 G9 SATA Power Cable Non RF			Х		8H5A3AA
HP HDMI Port Flex IO v2	X	X	X		13L55AA
HP Type-C USB 3.1 Gen2 Port Flex IO v2		X	X		13L59AA
HP Type-C USB 3.1 Gen2 Port with 100W PD Flex IO v2	X				13L60AA
HP VGA Port Flex IO v2	X	X	X		13L53AA
HP Serial Port Flex IO 2nd	X				13L57AA
HP PCIe x1 Parallel Port Card		X	X		N1M40AA
HP 800/600/400 G3 Serial/ PS/2 Adapter		X	X		1VD82AA
HP USB to Serial Port Adapter	X	X	X	X	J7B60AA
HP Serial Port Flex IO v3	X	X	X		5B895AA
HP USB-C To DisplayPort Adapter	X			X	N9K78AA
HP Single Mini Display Port Adapter to Display Port Adapter		х	х		2MY05AA

**NOTE:** For more detail on HP I/O Devices please refer to the HP FLEX IO Option Cards QuickSpecs. URL is: http://h20195.www2.hp.com/v2/GetDocument.aspx?docname=c06042607



© Copyright 2024 HP Development Company, L.P. The information contained herein is subject to change without notice. The only warranties for HP products are set forth in the express limited warranty statements accompanying such products. Nothing herein should be construed as constituting an additional warranty. HP shall not be liable for technical or editorial errors or omissions contained herein. Microsoft and Windows are registered trademarks or trademarks of Microsoft Corporation in the U.S. and/or other countries. Intel, Celeron, Core, Pentium are registered trademarks or trademarks of Intel® Corporation in the U.S. and/or other countries. Bluetooth® is a trademark of its proprietor, used by HP, Inc. under license. USB Type-C™ and USB-C™ are trademarks of USB Implementers Forum. NVIDIA, GeForce and NVS are trademarks and/or registered trademarks of NVIDIA Corporation in the U.S. and other countries. AMD and Radeon are trademarks of Advanced Micro Devices, Inc. ENERGY STAR is a registered trademark owned by the U.S. Environmental Protection Agency. DisplayPort™ and the DisplayPort™ logo are trademarks owned by the Video Electronics Standards Association (VESA®) in the United States and other countries.



Change Log

Date	Version History	Action	Description of Change		
April 26, 2024	From v1 to v2	Update	T400 cards multi display support updated to 3		
April 29, 2024	From v2 to v3	Replacement	Intel® I225-LM 2.5 for Intel FoxPond1 I225-T1 2.5GbE		
May 3, 2024	From v3 to v4	Removal	HP Desktop Mini Port Cover v3 from AMO section		
May 8, 2024	From v4 to v5	Removal	DDR5-5600 64GB 2SO-DIMM card from Memory section		
	From v5 to v6				
	From v6 to v7				
	From v7 to v8				
	From v8 to v9				
	From v9 to v10				
	From v10 to v11				
	From v11 to v12				
	From v12 to v13				
	From v13 to v14				
	From v14 to v15				
	From v15 to v16				
	From v16 to v17				
	From v17 to v18				
	From v18 to v19				
	From v19 to v20				
	From v20 to v21				
	From v21 to v22				
	From v22 to v23				

